APPENDIX A – PICTURES AND DIAGRAMS – PRIVATE HIRE AND HACKNEY CARRIAGE LICENSING POLICY HANDBOOK APRIL 2022.

Picture 1 - Security Screens in Private Hire Vehicles



Picture 2 – Example of an LPGA Safety Certificate

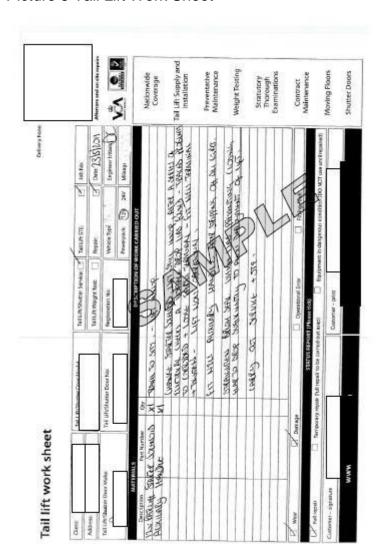
	THE PARTY OF THE P	Association STALLER SCHEME ION CERTIFIC	ATE	ONOTICATE A 0000:
	If you have any doubt as to whe CLE DETAILS	ther this certificate is valid, ca CONVER		
Registration		Tank Make		
Make		Tank Serial Number		<i>A.</i>
Model		Tank Type & Water Capacity		2
Colour		Regulator Make	12	/
Engine Capacity		Regularous Serial Surface	/	
Milcage at Conversion		Sandardan Carlot		
VIN / Chassis Number		11/1/2		
VEHICLE EMI	SSIONS WIND	PETROL After Commends		LPG After Consensus
co.	12/3			
The tank, pressure	neily and system show	ald be checked periodica	Hy as advi-	sed by the installer
the LPC eyerem of the installed, examined with the LP Gas Ass		LPGA Approved	Installer De	etails / Stamp
Name of EPGA Approx	of Savidier EDCA Number			~

Client: Address:		Lift Manufacturer Lift Model:				
Vehicle	Ren/Trailer No:		100000000000000000000000000000000000000	1 222	NA C	
Vehicle Reg/Trailer No:		Date of Manufacture: '\(\mathcal{D}\)\(\mathcal{D}\)		DENTAL STREET		
Mileage Voltage: 12v / Soltage: 12v			Safe Working Load (SWL) Kg: "500		Job No:	
Late of	Thorough Examina	rion: 12/2/19/1			gh Examination: 12/10/1 (6 month	
Date of last Thorough Examination:			_	12 moners for ray little	lits which carry person is michaeling too life operate which NEVER carry person in under any circumstan	
	Satisfactory A	Attention recomme	nded at next service	e or within the weeks who	Scholar sone	
×	immediate attent	ion before further us	e of equipment - E	xaminer must doue a V	OR/SAFETY NOTICE to customer	
-	e Mechanical	THE OWNER OF THE OWNER,	10 mg	Report Typ	e\	
1 5	SWL clearly mark			P\ Perior	dic \$42 monthly N = New installation	
2 5		ctions clearly visible		LX Exam	ination after occurrence of	
-	A .				tional circumstance	
5	Chock all lift reco	cunty of lift mounting unting welds for secu	ig notes	No Defects which a	rn or could become a danger to personis	
5	Check condition	and security of lift st	inty and crecis			
ALA	Condition and so	curity of drop arms	7			
NIA	Check hinne blac	des for condition, well	de Andrea Control	V		
3	Check platform of	ondition, welds and	assacia candida			
5	Check condition/	security of pletform	closure cations	-		
1800	Check platform a	ssisted (outro)	onogre devices			
2	Check platform a		/			
5	Check hinge pins	and retaining belts	for wear/condition			
S	Check columns fo	or condition welds ar	nd corresion	No Other defects		
S	Check runners for condition, welds and corrosion			The state of the s	2000年1月1日 1日 1	
2	Check runner bearings for wear and condition					
S	Check condition and security of all pulleys and spindles					
NA	Chains/ropes (full length for wear, stretch and damage)					
5	Check condition/security of chain/rope anchors and pins					
5	Check condition and operation of CFSDs/LSDs			5 San 15 S		
S	Check rear/side ramps for condition and welds					
2	Check trolley/pallet stops for condition and welds					
5	Check safety gates for condition, welds and corresion			Contraction of		
ыA	Check ram box sli	deway condition and	security	No Observations	THE RESERVE AND ADDRESS OF THE PARTY OF THE	
S		or condition and secu	rity			
Code			1 mg			
3	Check all hydrauli	c valves for leaks			CONTROL OF THE CONTRO	
5	Check condition a	k and hoses for secur nd security of rams a	nty and leaks			
			esu pins			
5	THE RESERVE OF THE PERSON NAMED IN	nd security of power	mark mountle			
Z	Check condition of	f security of battery	connections			
5	Check condition of	f electrical circuitry	See Brown (B15			
		f powerpack compor	nents	Safety notice issu	ed YES (NO)	
5	Check condition and security of tail lift controls			Safety notice issu		
5	Check condition a	nd operation of all (s	olation switches	Has a weight test been o		
Code	Installation exam	ination	DESURAN			
2	Has the tall lift bee	en correctly installed	Vac - 25 - 57	The Co. 188	es, attach weight test certificate	
5	S Identify any potential "trapping" hazards to operator Platform lights/warning flags			sections 1-36 and the ab	mer of this tail lift is advised to read carefu love report which detail any safety related	
			ate and that con-	tauits that require attent	tion, noted being completed is safe to operate	
ineer -	- print	on one above di	are and that subject	Customer - print	noted being completed is safe to operate	
ngineer – signatule				Customer - signature		
	dans \$	- 107		Lancon		

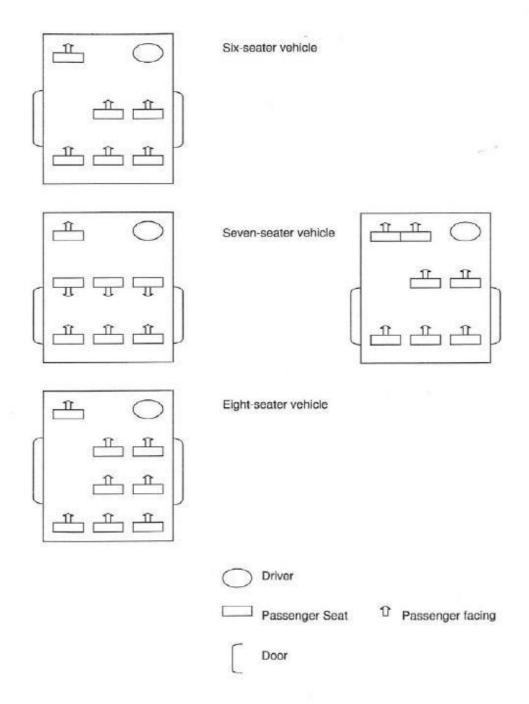
Picture 4 Tail Lift Service Sheet



Picture 5 Tail Lift Work Sheet



Picture 6 Seating Configurations in Multi-Passenger Vehicles



Picture 7 Photographic Guide for Additional Hackney Carriage Criteria

TAXI ROOF SIGNAGE





Integrated taxi bubble light.

UNACCEPTABLE





Detachable Magnetic Roof Sign

TAXI METER

ACCEPTABLE



The vehicle must be fitted with a taxi meter set to the current Sandwell rates and linked to the taxi bubble light.

GRAB HANDLES

ACCEPTABLE



The vehicle must be fitted with yellow high visibility grab handles.

BULKHEAD

ACCEPTABLE



Fully sealed bulkhead.

UNACCEPTABLE





Bulkhead not sealed or in line with 'B' Pillars.

WHEELCHAIR ACCESS

ACCEPTABLE



The vehicle must have side loading wheel chair access. The ramps can be detachable and stored behind the rear seats.

ACCEPTABLE



Wheelchair access may also be via a side loading integrated ramp.

REAR FACING MIDDLE ROW OF SEATS

ACCEPTABLE



The middle row of seats must be rear facing and fold completely upright against the bulkhead to allow wheel chair access.

UNACCEPTABLE





The middle row of seats does not fold completely upright against the bulkhead.

WHEEL CHAIR RESTRAINTS

ACCEPTABLE



The vehicle must be fitted with appropriate wheel chair restraints.


Picture 8 - Photographic Guide for All Vehicles cosmetic defects

PHOTOGRAPHIC GUIDE FOR COSMETIC DEFECTS - ALL VEHICLES

SEATS (INCLUDING DRIVERS SEAT)

UNACCEPTABLE





Seats must be free of tears and holes.

UNACCEPTABLE





Seats must not be stained or soiled. The use of car seat covers is acceptable but they must be removed prior to the vehicle inspection.

PLASTIC TRIM AND COVERS

UNACCEPTABLE





Missing plastic covers.

UNACCEPTABLE





Missing door trim.

HANDLES AND LEVERS

UNACCEPTABLE



UNACCEPTABLE





Broken or missing door handles, roof grab handles or window winders/controls.



Broken seat levers.

SEAT BELTS & CLASPS

UNACCEPTABLE



Seat Belt clasps with broken parts or held together with tape.

UNACCEPTABLE





Heavily frayed or torn seat belt.

MATS & FLOOR COVERINGS

UNACCEPTABLE



UNACCEPTABLE





Holes in floor mats are not acceptable as they may present a trip hazard.



Floor coverings that are ill fitting, torn or present a trip hazard.

BOOT/LUGGAGE AREA

UNACCEPTABLE





The boot/luggage area must be free of objects at all times. If you have a LPG tank fitted in the wheel well it is acceptable to carry a tyre inflation kit instead of a spare wheel.

UNACCEPTABLE





The boot lining must be kept clean at all times. Oil stains, wet patches, mould etc. are not acceptable.

Picture examples 9 – Paintwork/Bodywork

PAINTWORK/BODYWORK





A small number of stone chips that have not penetrated the base coat of paint.

UNACCEPTABLE





Flaking paintwork.

ACCEPTABLE





Small scratches that have not penetrated the base coat of paint.

UNACCEPTABLE





Long, deep, or wide scratches.

UNACCEPTABLE





Re-sprayed paintwork that does not match the colour of the rest of the vehicle.

UNACCEPTABLE





Matt paint finish is unacceptable. All damaged paintwork/bodywork must be professionally repaired and restored to the manufacturers high gloss finish.

UNACCEPTABLE



UNACCEPTABLE





Missing or non-matching door trim.



Broken mirror glass or housing.

UNACCEPTABLE





Cracked glass, lenses, lights etc. which have sharp edges or allows the ingress of water. It is not acceptable to place tape over cracks.

UNACCEPTABLE





Badly chipped or cracked windscreen or windows.

RUST/COROSSION

UNACCEPTABLE





Rust or corrosion is unacceptable.

UNACCEPTABLE





Rust or corrosion is unacceptable.

DENTS

ACCEPTABLE





Small dents that have not broken the paintwork and are less than 100mm long or 10mm deep are acceptable.

UNACCEPTABLE





Dents that have broken the paint surface or are more than 100mm long or 10mm deep.

Picture examples 10 - Tyres/Alloy Wheels

TYRES

ACCEPTABLE





All tyres must have at least 2mm of tread across the central ¾ of the tyre. You will be advised to replace the tyre if the tread is between 2mm and 3mm.

ALLOY WHEELS & WHEEL TRIMS

ACCEPTABLE





Scuffed alloy wheels or wheel trims are acceptable. All alloy wheels or wheel trims must match.

UNACCEPTABLE





Broken alloy wheels or wheel trims, missing wheel trims or centre hubs are unacceptable. All alloy wheels or wheel trims must match.