Fire Risk Assessment Bishops Close 8-12, 14-18



Bishops Close, Smethwick, B66 2RD

Date Completed: 23/10/23

Review Period: 3 years

Officer: L. Conway Trainee Fire Risk Assessor

Checked By: J Blewitt Team Lead Fire Safety & Facilities

Current Risk Rating = Tolerable



Subsequent reviews

Review date	Officer	<u>Comments</u>

Contents

Section 0	Introduction	
Section 1	Significant Findings (executive summary)	
Section 2	People at Significant Risk of Fire	
Section 3	Contact Details	
Section 4	Description of Premises	
Section 5	Building Plan	
Section 6	External Envelope	
Section 7	Means of Escape from Fire	
Section 8	Fire Detection and Alarm Systems	
Section 9	Emergency Lighting	
Section 10	Compartmentation	
Section 11	Fire Fighting Equipment	
Section 12	Fire Signage	
Section 13	Employee Training	
Section 14	Sources of Ignition	
Section 15	Waste Control	
Section 16	Control and Supervision of Contractors and Visitors	
Section 17	Arson Prevention	
Section 18	Storage Arrangements	
Section 19	Additional Control Measures; Fire Risk Assessment – Level 2 Action Plan	
Additional Information	Additional information	
Appendix 1	Significant Hazards on Site and Information to be provided for the Fire Service Risk Rating of Block	

U

Introduction

The Regulatory Reform (Fire Safety) Order 2005 (RR(FS)O) places a legal duty on landlords to complete a fire risk assessment (FRA). Specifically, RR(FS)O article 9. — (1) "The responsible person must make a suitable and sufficient assessment of the risks to which relevant persons are exposed for the purpose of identifying the general fire precautions he needs to take to comply with the requirements and prohibitions imposed on him by or under this Order".

This fire risk assessment has been written to comply fully with the above legislation which is enforced locally by West Midlands Fire Service. If required, complaints can be made to them by telephone on 0121 380 7500 or electronically on https://www.safety/#reportfiresafety. In the first instance however, we would be grateful if you could contact us directly via https://www.sandwell.gov.uk/info/200195/contact_the_council/283/feedback_and_complaints or by phone on 0121 569 6000.

The date of the fire risk assessment is on the front page, followed by any subsequent reviews. A recurring time frame is not set in legislation, but the Council will as a minimum review:

- High Risk Residential Buildings annually
- Other Buildings every 3 years

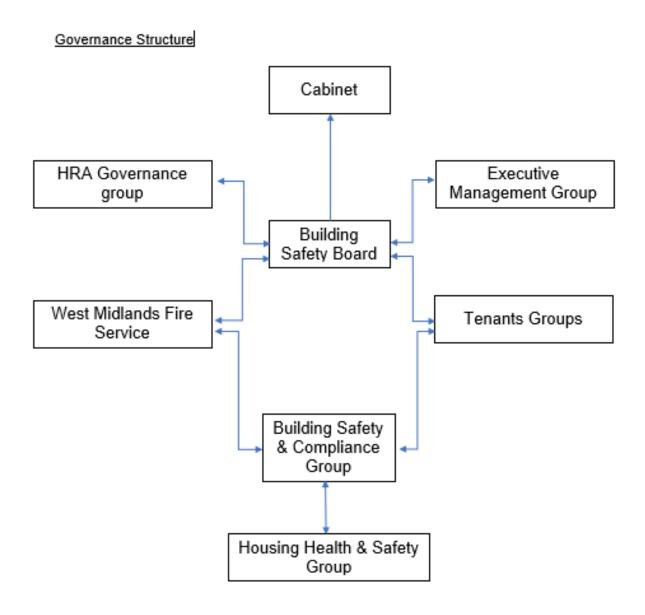
The council has procedures and policies in place that will trigger a review of the fire risk assessment. This then is recorded on the fire risk assessment if the review suggests the fire risk assessment is not currently suitable and sufficient, then a new fire risk assessment will be undertaken and become the current fire risk assessment. The previous fire risk assessment will be retained in the building safety case for that building.

The following diagrams illustrate those procedures and persons that support the effective planning, organisation, control, monitoring and review of the preventive and protective measures. This information is provided as required under the RR(FS)O.



The above processes and procedures are overseen by the Fire Safety, Manager who reports to the Head of Building Safety

These managers attend the Building Safety and Compliance Group for scrutiny which is part of the governance structure below.



To summarise the fire risk assessment, in this scenario the RR(FS)O requires the prescribed information to be recorded. The prescribed information is the significant findings of the fire risk assessment and those groups or persons especially at risk from fire. This is recorded here in section 1. Also required to be recorded under article 11, are the fire safety arrangements for the planning, organisation, control, monitoring and review of the preventative and protective measures. The information shown above is part of this requirement.

1

Significant findings

The significant findings (executive summary) of the fire risk assessment include those measures that have been or will be undertaken by the responsible person in order to comply with the RR(FS)O 2005. Groups of people especially at risk of fire include such people as remote or lone workers, at risk due to layout of the building, visitors and contractors unfamiliar with the building layout as well as those with physical, sensory or mental health issues.

A third requirement that under the order must be recorded is the fire safety arrangements. This is the effective planning, organisation, control, monitoring and review of the preventive and protective measures. These are shown in the introduction.

Significant findings

Include a brief summary of protective and preventative measures where relevant along with any issues found;

The escape strategy is 'Stay Put Unless'. This means in the event of a fire in your flat you should evacuate. If there is a fire elsewhere in the building you should stay put unless you are affected by fire, smoke or you have been advised by the emergency services to leave.

Section number	Section Area	Individual Risk Level
Section 6	External Envelope The exterior of the buildings is predominantly traditional brick construction. Ground floor flats have access to an external rear yard. Garage access with flats atop. Individual flat windows are uPVC double glazed units. The communal windows are Georgian wired glass in a uPVC frame. Flat bitumen roof.	Trivial

Section 7	Means of Escape from Fire The premises have a single staircase as part of the means of escape with two final exits with the ground floor flat having an additional exit into a rear yard area. compartmentation between the ground floor flat and communal staircase has been compromised combustibles left in communal areas of both blocks. Incorrect flat numbers on doors Main entrance to block 14-18 drop latch system was faulty	Tolerable
Section 8	Fire Detection and Alarm Systems Early warning is limited to hard wire or battery smoke alarms within each of the resident's flats.	Trivial
Section 9	Emergency Lighting The premises have no emergency lighting installed within the blocks however standardised lighting is present.	Trivial
Section 10	Compartmentation The building is designed to provide as a minimum 1-hour vertical fire resistance and 30 minuet horizontal fire resistance around flats. All doors are 30-minute notional fire doors, including those in 1-hour rated walls. Due to the issue with partition wall on ground floor compartmentation is compromised (see section 7) Self closer missing from flats sampled.	Tolerable
Section 11	Fire Fighting Equipment No fire fighting provisions within the premises.	Trivial
Section 12	Fire Signage Appropriate signage is in place Fire door keep shut & no smoking signs present within the blocks.	Trivial

Section 13	Employee Training All staff receive basic fire safety awareness training.	Trivial
Section 14	Sources of Ignition The fixed electrical installation shall be tested every 5 years. It was noted that the last inspection was 24/02/2021 for both blocks. These are shown to be in date.	Trivial
Section 15	Waste Control Regular cleaning service at the block and regular checks from caretakers help with the waste control at the block. The block has a refuse shoot that leads to a bin room store on the ground floor near the side entrance.	Trivial
Section 16	Control and Supervision of Contractors and Visitors Contractors are controlled centrally, and hot works permits are required where necessary.	Trivial
Section 17	Arson Prevention A door entry system to the premises is installed to prevent unauthorised access to the blocks.	Trivial
Section 18	Storage Arrangements Residents have access to Storage cupboards that are located within the communal areas of the block and are not of a fire rated construction. Access was gained to the storage cupboards on the ground floor of block 8-12 and a large amount of fire loading was evident, and an oil can was also found. Garages are also present within the blocks	Tolerable

Risk Level Indicator

The following simple risk level estimator is based on commonly used risk level estimator:

Likelihood of fire	Potential consequences of fire			
	Slight harm	Moderate harm	Extreme harm	
Low	Trivial risk	Tolerable risk	Moderate risk	
Medium	Tolerable risk	Moderate risk	Substantial risk	
High	Moderate risk	Substantial risk	Intolerable risk	

High	Moderate risk Substantial risk		Intolerable ris				
Considering the fire pre assessment, it is consident these premises is:							
Low □ Medium	\boxtimes	High [
In this context, a definit	tion of	the abo	ove te	erms	s is as fo	ollows:	
Low	Unusually low likelihood of fire because of negligible potential sources of ignition.						
Medium		source fire ha	es) fo zards oriate	r this s ger	s type o nerally	O .	
High		one or	more	e sig resu	nifican It in sig	rols appli t fire haza nificant ir	ards,
Considering the nature fire protection and proc fire risk assessment, it in the event of fire would	edural	I arrang	geme	nts o	observe	d at the	time of this
Slight Harm ⊠ Mod	derate	Harm		Extr	reme Ha	arm 🗆	

In this context, a definition of the above terms is as follows:

Slight harm Outbreak of fire unlikely to result in serious

injury or death of any occupant (other than an occupant sleeping in a room in which a

fire occurs).

Moderate harm Outbreak of fire could foreseeably result in

injury including serious injury) of one or more

occupants, but it is unlikely to involve

multiple fatalities.

Extreme harm Significant potential for serious injury or

death of one or more occupants.

Accordingly, it is considered that the risk to life from fire at these premises is:

—	—			
Trivial	Tolorable M	Moderate] Substantial □	Intolorable

Comments

In conclusion, the likelihood of a fire is at a medium level of risk prior to the implementation of the action plan because of the normal fire hazards that have been highlighted within the risk assessment, including the presence of items being left in the communal areas of the block and issues with the partition wall on the ground floor in relation to flat window on the ground floor. It was identified that a resident within the blocks is to be recommended a peep to ensure their safety within the building.

After considering the use of the premise and the occupants within the block, the consequences for life safety in the event of a fire would be slight harm due to the simplicity in the layout and a Stay Put Unless policy being in place with adequate detection within flats.

A suitable risk-based control plan should involve effort and urgency that is proportional to risk. The following risk- based control plan is based on one that has been advocated for general health and safety risks:

Risk level	Action and timescale
Trivial	No action is required, and no detailed records need to be kept.
Tolerable	No major additional fire precautions required. However, there might be a need for reasonably practicable improvements that involve minor or limited cost.
Moderate	It is essential that efforts are made to reduce the risk. Risk reduction measures, which should take cost into account, should be implemented within a defined time period. Where moderate risk is associated with consequences that constitute extreme harm, further assessment might be required to establish more precisely the likelihood of harm as a basis for determining the priority for improved control measures.
Substantial	Considerable resources might have to be allocated to reduce the risk. If the premises are unoccupied, it should not be occupied until the risk has been reduced. If the premises are occupied, urgent action should be taken.
Intolerable	Premises (or relevant area) should not be occupied until the risk is reduced.

(Note that, although the purpose of this section is to place the fire risk in context, the above approach to fire risk assessment is subjective and for guidance only. All hazards and deficiencies identified in this report should be addressed by implementing all recommendations contained in the following action plan. The fire risk assessment should be reviewed regularly.)

2

People at Significant Risk of Fire

Persons at significant risk of fire does not just refer to those people with physical, sensory or mental health issues. It also includes those at risk due to the layout or features of the building such as inner rooms or dead-end conditions. Persons may also be at risk due to remote or lone working.

The RR(FS)O requires that these people are identified in any fire risk assessment.

Sandwell Council takes the health, safety and wellbeing of its colleagues, contractors, residents and leaseholders seriously. It is our policy to exceed, where possible, the minimum health and safety requirements of the law.

Residents are responsible for letting us know whether they might need a Personal Emergency Evacuation Plan (PEEP). The Resident Engagement Officers (Fire Safety) will conduct an assessment visit upon request. Any risk-reduction measures that are found where a PEEP is necessary and completed will be documented and taken quickly. With the consent of the resident, we will make a referral for West Midlands Fire Service to conduct a Safe and Well visit.

When a PEEP is in place, the relevant information will be kept in the secure Premise Information Box (High Rise Buildings only), which is set up to help WMFS in an emergency. The data is classified as level 1, which means it complies with the General Data Protection Regulations.

During the fire risk assessment, a resident that may require a PEEP was Identified and the information has been passed to the resident engagement team to organise and conduct the PEEP.

3

Contact Details

The Chief Executive of Sandwell Metropolitan Borough Council has ultimate responsibility for the site as the responsible person identified by the RR(FS)O 2005.

The Chief Executive has put a structure in place to support the management of the site.

This includes the role of Building Safety Manager who has duties as defined within the Regulatory Reform (Fire Safety) Order 2005.

The contact names to support the management of the site are as follows:

Chief Executive

Shokat Lal

Interim Director of Housing

Dean Epton

Assistant Director Building Compliance

Phil Deery

Fire Safety Manager

Tony Thompson

Team Lead Fire Safety

Jason Blewitt

Fire Risk Assessor(s)

Carl Hill

Louis Conway (Trainee)

Anthony Smith

Resident Engagement Officer - Fire Safety

Lee Mlilo

Abdul Monim Khan

Housing Office Manager

Susan Geddes

Please note, the above details are correct at the time of the production of the risk assessment and may be subject to change

Description of Premises

Bishops Close 8-12, 14-18 Bishops Close Smethwick B66 2RD

Description of the Property

The communal, any workplace areas and the external envelope of the building are subject to the Regulatory Reform (Fire Safety) Order 2005 as confirmed by the Fire Safety Act 2021.

The enforcing authority is West Midlands Fire Service.

The low-rise blocks were constructed in 1969. The blocks consist of 3 storeys (inclusive of the ground floor). With the ground floor containing 1 dwelling and the 1st and 2nd floors containing 2 dwellings.

The Blocks have two entrance/ exits to the block, the main entrances to the blocks can be accessed via bishops close on the front elevation. There is also an entrance to the block to the rear elevation.





The ground floor to each block consists of 1 dwelling and garage access for the residents with the ground floor flats also having access to a yard area.





There is refuse chutes within the 1st and 2nd floor communal areas with a Bin store which can be located on the ground floor nearest the main entrance of each block that utilises a latch to keep secured.



Residents have access to storage cupboards within the communal areas of the block.



The ground floor flat is separated from the rest of the building by a timber door and frame with glazing within the same compartment patrician wall.



High/Low Rise	Low Rise
Number of Floors	3
Date of Construction	1969
Construction Type	Traditional Cavity Construction
Last Refurbished	Unknown
External Cladding	None
Number of Lifts	None
Number of Staircases	One
Automatic Smoke Ventilation to	None
communal area	
Fire Alarm System	None
Refuse Chute	Yes
Access to Roof	Externally only
Equipment on roof (e.g. mobile	None
phone station etc)	

(Per Block)

Persons at Risk

Residents / Occupants of 5 flats per block (10 flats in total)

Visitors,

Sandwell MBC employees,

Contractors,

Service providers (e.g. meter readers, delivery people etc)

Statutory bodies (e.g. W.M.F.S, Police, and Ambulance)

Building Plan

Typical floor plan showing the layout and location of the block



(Block 9-12 highlighted in blue)

ጼ

(block 14-18 highlighted in red)

6

External envelope

Following the introduction of the Fire Safety Act 2021, consideration needs to be given to the external envelope of the building for any fire risk. This predominantly means the external wall construction including any insulation filler. It also includes balconies and any other fixtures as well as doors and windows.

Details of the external wall construction have been provided to the fire service via the WMFS portal in line with fire safety regulations 2022

Provide a breakdown of the materials used and whether these or their combination or application present an acceptable level of fire risk.

1) The external envelope of the buildings are predominantly traditional brick and masonry construction.



2) Communal windows are a UPVc construction.



3) UPVc Facia board running around the top edge of the buildings



4) The blocks have a flat bitumen felt roof



5) The low rise blocks contain garages with residents flats on top of the ground level garages.



6) Ground floor flats have access to an external rear yard area acting as another means of escape from there flat, block 8-12 has its rear yard area gated (photo shown below) where as block 14 18 has a timber fence present (photo shown below)





Means of Escape from Fire

- 1) The site has a single staircase that provides a means of escape.
- 2) All corridors are of adequate width (at least 1050mm) and will be maintained clear to that width as a minimum.
- 3) communal cupboard doors within the staircase should be upgraded to certified FD30s fire rated doors as presently a dead end condition is evident.

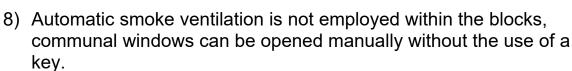


- 4) The means of escape are protected to prevent the spread of fire and smoke by the means of notional fire doors and fire rated walls from flats.
- 5) All communal doors are fitted with automatic closing devices that are checked on a regular basis by Caretaking Teams as part of their checks. Defective closing devices are replaced either by the Caretaking Team(s) or the in-house repairs team(s).
- 6) The final exit doors have door entry systems installed. These systems are designed to fail safe i.e. door unlocked in the event of a power failure. This prevents residents being locked in or out of the building.





7) It was noted that the partition wall from the ground floor lobby area and the staircase contains a non-fire rated fire door and non-fire rated glazing. It is in the opinion of the fire risk assessor that this would not provide sufficient compartmentation between the ground floor flat and staircase and has been compromised. The flat windows are openable and non-fire resisting. These windows discharge directly into a corridor which has a non-fire resisting window and door that opens directly into the escape stair. Without removing the residents ventilation provisions and means of escape from an inner room it is considered a suitable solution to extend the compartment line of the flat to include the corridor. As a result, a remedy such as the corridor window being "bricked up" must be considered, to provide one hours fire resistance and a fully certified self-closing FD30S door installed should also be considered, this issue is reflected within both blocks. Under refurbishment works an outer door was installed which means this area where the opening and the flat window is present becomes a protected escape route that has now become compromised. Since initial FRA meetings have taken place to discuss possible solutions, emails have been sent and this has now been escalated so a plan can be put in place.





9) The blocks has access to refuse chutes located in the communal landing areas of the first and 2nd floors.



- 10)Communal areas should be kept free of flammable items. The communal areas are checked on a regular basis by Caretaking / Cleaning teams 365 days per year and all items of rubbish are immediately removed. There is also an out of hour's service that allows combustible items of furniture / rubbish to be removed
- 11) Emergency lighting is not provided, communal landings have standard lighting present within the blocks.



- 12) There is no dry riser that services the blocks.
- 13) Storage cupboards, residents have access to storage cupboards within the blocks, these were picked up in the previous risk assessment to be upgraded to FD30s door sets. Consideration should be made for these to be upgraded



14) Gas/ electric meter cupboards are fibreglass/metal modular units fitted with budget locks, located outside each property within the communal landing.



- 15) The surface coatings to the communal areas are Class 0 rated.
- 16) The building is a low risk premise and has sufficient passive controls that provide effective compartmentation in order to support a Stay Put-Unless Policy via notional timber doors to flats and compartment walls. Therefore, residents are advised to remain in their flat unless the fire directly affects them.
- 17) Individual flat doors are a mixture of notional timber and composite doors with associated frames.





- 18)Access is gained to a sample of properties as part of the fire risk assessment to ensure the doors have not been tampered with by residents etc. access gained to flats 8 & 12 evident that doors had been tampered with (no self-closing devices)
- 19) Combustible items including suitcase and non fire rated carpet left on the 2nd floor landing area of block 8-12 outside flat 9 as well as behind the barriers atop the staircase (communal area) the council has had a stance on allowing door mats however the carpet present outside flat 9 is peeling up from the floor creating a trip hazard.





20)the council has had a stance on allowing door mats however the carpet present outside flat 8 is peeling up from the floor creating a trip hazard.



21) Flat 9 is numbered twice as 9 & 120. (8-12)



22) Block 8-12 communal door has a latch attached locking the door from one side.





23) Block 14-18 Items left in 2nd floor communal area of block



24) Ground floor communal landing area outside flat 18 timber gate has been erected and combustible items have been left.



25) Pushchair has been stored in the ground floor communal area under the stairs of flock 14-18



26) Combustible items left hanging over banister on the 1st floor of block 14-18



27) Flat 15 number twice as 15 & 115 (14-18)



28) Main entrance to block 14-18 drop latch system was faulty



29) Residents' cupboards do not have certified fire rated doors, gas service risers are present and residents store potentially hazardous liquids within with combustibles. Email has been sent to SG



good housekeeping is fundamental to reducing risk in blocks of flats. Controlling the presence of combustible materials and ignition sources not only reduces the potential for accidental fires to start and develop in the common parts, it also significantly reduces the scope for deliberate fires. It also ensures escape routes are free of obstructions that might hinder the evacuation of people from the building and access for fire-fighters.

8

Fire Detection and Alarm Systems

- 1) Early warning is limited to hard wire or battery smoke alarms within each of the resident's flats. The equipment is subjected to a cyclical test.
- 2) Based on the sample of properties accessed during the fire risk assessment the smoke alarms within resident's flats are installed to an LD3 Standard.

Flats accessed:

Flat 8 – LD3 Hallway only

Flat 12 – LD3 Hallways, living room

For information

LD1 all rooms except wet rooms

LD2 all-risk rooms e.g. Living Room, Kitchens and Hallway.

LD3 Hallway only

- 3) There is no effective means for detecting an outbreak of fire to communal areas. The reason for this are:
 - I. Such systems may get vandalised.
 - II. False alarms would occur.
 - III. A Stay Put Unless policy is in place

Section

9

Emergency Lighting

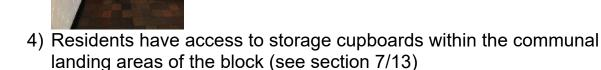
1) The premises have no emergency lighting installed within the blocks however standardised lighting is present.

Compartmentation


This section should be read in conjunction with Section 4

The high degree of fire separation between flats and the common parts is achieved by making each flat a fire-resisting enclosure. This is known as compartmentation. A compartment is simply a part of a building bounded by walls and floors that will resist the passage of fire for a specified period of time. The fire resistance of this construction is such that, normally, a fire will burn itself out before spreading to other parts of the building

- 1) The building is designed to provide as a minimum 1-hour vertical fire resistance and 30 minuet horizontal fire resistance around flats. All doors are 30-minute notional fire doors, including those in 1-hour rated walls.
- 2) Due to the patrician wall in the ground floor lacking a fire door and fire resistant glazing and the window from the ground floor flat not having fire resistant glazing the premise lacks sufficient compartmentation to limit the travel and effect of smoke and flame in event of a fire (see section 7/7). Whilst other areas of the block does have existing fire stopping that is fit for purpose, there is a cyclical programme to ensure fire stopping as not been compromised by third parties and where applicable enhance the fire stopping.
- 3) All communal doors are fitted with automatic closing devices that are checked on a regular basis by Caretaking Teams as part of their checks. Defective closing devices are replaced either by the Caretaking Team(s) or the in-house repairs team(s).



5) A variety of methods / materials have been used to achieve firestopping including Rockwool, fire rated sponge and intumescent pillows.



- 6) Any remedial works arising from the fire stopping / compartmentation check(s) will be actioned immediately by the Fire Safety Rapid Response Team.
- 7) Individual flat doors are notional composite and timber fire door construction within both blocks



















(14-18)

It is accepted that, in older blocks, fire doors, particularly flat entrance doors, do not meet current test standards for FD30S doors. However, these doors may still be acceptable if the doors remain in good condition, and they met the relevant standards at the time of construction of the block.

- 8) Self closing device missing from flat 8.
- 9) Self closing device missing from flat 12.

Fire Fighting Equipment

1) No firefighting equipment present within the block.

Section 12

Fire Signage

1) All fire doors display "Fire Door Keep Shut" where appropriate.



- 2) The fire escape routes generally do not use directional fire signage in accordance due to simplicity of layout.
- 3) No smoking signs displayed around the blocks




Employee & Resident Training/Provision of Information

- All Caretaking / Cleaning Employees have undertaken fire safety training. This includes use of bespoke 'Fire Safety in High / Low Rise Flatted Accommodation' Video.
- All employees are encouraged to complete 'In the line of fire' training on an annual basis.
- 3) Caretaking Teams are not currently trained in the effective use of fire extinguishers.
- 4) Housing Directorate employees assigned to undertake Fire Safety Inspections have received IFE approved training via West Midlands Fire Service.
- 5) Staff undertaking fire risk assessments are qualified to or working towards Level 4 Diploma in Fire Safety.
- 6) Fire safety information has been provided as part of tenancy pack.
- 7) Information regarding use of fire doors is provided to residents



 Information regarding the Stay Put unless fire evacuation strategy is provided to residents



9) Additional fire safety information can be found on the Sandwell Council website. https://www.sandwell.gov.uk/fire-safety

Sources of Ignition

- 1) Smoking is prohibited within any communal parts of the building in line with Smoke Free England legislation.
- Hot working is not normally carried out. If essential maintenance requires the use of hot work processes, then corporate policies and procedures are to be followed.
- 3) Portable electrical equipment used as part of the Caretaking / Cleaning regime is subject to annual PAT Testing. This information is held by the Estate Services Manager Bryan Low.
- 4) The fixed electrical installation shall be tested every 5 years. It was noted that the last inspection was 24/02/2021 for both blocks.



- 5) Portable heaters are not allowed in any common parts of the premises.
- 6) Gas appliances and pipework (where installed) are subject to annual testing and certification. This cyclical contract is managed by the in-house Gas Team. **gas supplies are internal**

Waste Control

1) There is a regular Cleaning Service to the premises.



- 2) Refuse containers emptied regularly.
- 3) Regular checks by Caretakers minimise risk of waste accumulation.



- 4) 'Out of Hours' service in place to remove bulk items.
- 5) Refuse chutes located on the first and second floors within the communal landing areas.



6) Bin store located at the front entrances of the blocks



Control and Supervision of Contractors and Visitors

- Responsive Repairs service delivered by Sandwell MBC necessitates the production of an order via the computerised repairs system. Details of any known risks are documented on the repair order.
- 2) Hot works are not permitted unless authorisation is given via the approved officer. The hot works procedure is to be followed.
- 3) Utility companies are not allowed to access any service cupboard or secure area. They must request and collect maintenance keys from the Investments office @ Roway Lane. This allows scrutiny of what is the scope of any works such as installation of tenant's broadband / phone line etc.
- 4) Where contractors are appointed to undertake major refurbishment works, Sandwell MBC Urban Design team will put control measures in place. Such Measures include:
 - a) Pre-Contract Meetings where contractor is made aware of all working arrangements and safe systems of work to be adopted. Issues covered in this meeting will include:
 - Health and Safety.
 - Site security.
 - Safety of working and impact on children/school business.
 - Fire risk, if any.
 - Site Emergency Plan.
 - b) Monthly Site Meetings in order to monitor, review and share any new information including any new risks.
 - c) Site monitored daily whilst work is in progress by Clerk of Works / Health and Safety Officers.
 - d) Final Contractor review on completion of works undertaken.

Arson Prevention

- 30) Regular checks are undertaken by Caretakers / Cleaning Team(s) 365 days per year which helps reduce the risk of arson.
- 31) Restricted access to the premises by means of a door entry system.



- 32) There are no CCTV provisions on the premises.
- 33) Noted that there are scorch marks on the window within the ground floor on the communal window



- 34) The perimeter of the premises is well illuminated. Via external lighting and street lights.
- 35) There has been no reported fire incidents since the last FRA.

Storage Arrangements

- 1) Residents instructed not to bring L.P.G cylinders into block. (Notice displayed in lifts see point 9-3)
- 2) The tenancy conditions, Section 7 Condition 5.6 stipulates "If you live in a flat or maisonette, you, people living with you and any visitors to your property must not keep or use paraffin oil, petrol, bottled gas appliances or any other explosive, FLAMMABLE or dangerous material in the property. This restriction also applies to any storage facility situated in or attached to the block, which has been provided for your use."
- 3) No Flammable liquids stored on site by Caretakers / cleaners.
- 4) Store cupboards should be kept secured.
- 5) no flammable liquids or gas cylinders should be stored on site.
- 6) Residents have access to Storage cupboards that are located within the communal areas of the block and are not of a fire rated construction. Access was gained to the storage cupboards on the ground floor of block 8-12 and a large amount of fire loading was evident, and a petrol can was also found. Refer to tenancy conditions. Email has been sent to SG



7) Garages are present within both premises

Additional Control Measures; Fire Risk Assessment - Level 2 Action Plan

Significant Findings

•	- 4			
Λ	CTI	n	u)
$\overline{}$	UЦ	UII		an

It is considered that the following recommendations should be	
implemented to reduce fire risk to, or maintain it at, the following leve	<u>:</u> :

Trivial ⊠ Tolerable □

Definition of priorities (where applicable):

P1 Arrange and complete as urgent – Within 10 days

P2 Arrange and complete within 1-3 Months of assessment date

P3 Arrange and complete within 3-6 Months of assessment date

P4 Arrange and complete exceeding 6 months under programmed work



Fire Risk Assessment Level 2 Action Plan



Name of Premises or Location:	Bishops Close 8-12, 14-18
Date of Action Plan:	21/12/2023
Review Date:	

Question/ Ref No	Required Action	Supporting photograph	Priority	Timescale and Person Responsible	Date Completed
7/19	Remove combustible items left outside flat 9 and on the 2 nd floor and remove the piece of carpet		P2	Housing Manager 1-3 months	

7/20	Remove the piece of carpet from outside flat 8 on the 2 nd floor	P2	Leasehold Manager 1-3 months	
7/21	Remove extra numbers (120) from flat 9	P2	Fire Rapid Response 1-3 months	

Remove latch from communal door on ground floor of both blocks and make good.		P2	Fire Rapid Response 1-3 months	
---	--	----	--------------------------------------	--

7/23	Block 14-18 Items left in 2 nd floor communal area	P2	1-3 months Caretakers	
7/24	Removal of timber gate and combustible items stored outside flat 18	P2	Housing Manager 1-3 months	

7/25	Block 14-18 removal of pushchair from the ground floor communal area under the staircase	P2	Housing Manager 1-3 months	
7/26	Removal of combustible item on the banister of the 1 st floor within block 14-18	P2	Housing Manager 1-3 months	
7/27	Removal of extra numbers (115) from flat 15	P2	Fire Rapid Response 1-3 months	

7/28	check the drop latch system for block 14-18 is working correctly	F RE CONTROL NO SMOKING. It is applicate the law to unable in any command and of these premises.	P2	CCTV 1-3 months	
10/8	Flat 8 Attach self-closing device to flat entrance door	N/A	P2	Fire Rapid Response 1-3 months	
10/9	Flat 12 attach self-closing device to flat entrance door	N/A	P2	Fire Rapid response 1-3 months	
18/6	Removal of fire loading from storage cupboards and remind tenants of tenancy agreement around storage.		P2	Housing Manager 1-3 months	

When undertaking future improvement program(s), it is advised that the observations listed below should be given consideration (noting that the safety of the residents is not jeopardised by these, and all steps to reduce any known risks have been taken).

Observations	
Communal service cupboard	Upgrade as part of next improvement works
Flat entrance doors	Upgrade as part of future improvement works

Signed

Lenway	Fire Risk Assessor	Date: 21/12//2023	
Benut	Quality Assurance Check	Date: 21/12/2023	

Additional information

Following point 7/7.

Meetings/site visits have taken place following the initial FRA to discuss possible solutions; this has now been escalated so that a plan can be put in place. Please see the email thread below.

Good morning all,

My Fire Risk Assessors undertook a fire risk assessment of the low-rise blocks in Bishop Close (noting that there are similar design blocks on Cape Hill estate)

The issue relates to the door and screen. The findings within the FRA were:

7) It was noted that the partition wall from the ground floor lobby area and the staircase contains a non-fire rated fire door and non-fire rated glazing. It is in the opinion of the fire risk assessor that this would not provide sufficient compartmentation between the ground floor flat and staircase and has been compromised. The flat windows are openable and non-fire resisting. These windows discharge directly into a corridor which has a non-fire resisting window and door that opens directly into the escape stair. Without removing the residents ventilation provisions and means of escape from an inner room it is considered a suitable solution to extend the compartment line of the flat to include the corridor. As a result, a remedy such as the corridor window being "bricked up" must be considered, to provide one hours fire resistance and a fully certified selfclosing FD30S door installed should also be considered, this issue is reflected within both blocks. Under refurbishment works an outer door was installed which means this area where the opening and the flat window is present becomes a protected escape route that has now become compromised. Since initial FRA meetings have taken place to discuss possible

The conclusion from the various site meetings to discuss solutions to this matter are to remove the existing partition and door. Extend existing brickwork up to ceiling level and then to install a certified 30-minute fire rated door set. Door to have with small vertical glazed panel, fitted with an overhead door closure and smoke seals.

I understand that you will be undertaking some improvement works in this area and as such will capture this works as part of these works, not just Bishops close but also the other low rise on the estate that are of the same design). Can you confirm that this is the case and approximately when will these works are planned?

Regards

tony

Hi Tony

We had a meeting with the fire risk assessors and they visited site with Gary and Martin

The HIP contract is expected to be awarded April ish time with a mobilisation period I would expect them to be on site July time, but not sure of timeline for these locks atm sorry

Regards

M Paynter

Mark Paynter

Appendix 1

Significant Hazards on Site and Information to be Provided for the Fire Service

Name of property: Bishops Close 8-12, 14-18

Updated: <insert date>

Premise Manager: Tel. No.: 0121 569 2975

Hazard	Information/Comments
Asbestos	An asbestos survey has been undertaken of the communal areas. Survey held by Sandwell Housing (Derek Still Tel:- 0121 569 5077). Include survey

Sample Locations	Prop Addr		8-12 Bishops Close, Smethwick, B66 2RD.											
LOCATION		MATERIAL		SURFACE TREATMEN		RESULT	HSE NOTIF Y	Labelled ?	ACTION TAKEN ON CONTRACT					
IF DURING THE COURSE OF WOR	K SUSPECTED A	CM'S ARE	IDENTIFIE	D THAT ARE NO	OT CONTAINED \	VITHIN THIS REP	ORT ST	OP W	ORK & SEEK ADVICE					
COMMUNAL WALLS TEXT		EXTURED COATING		SEALED	GC463 / 1	NO ASBESTOS DETECTED	-	-	-					
COMMUNAL CEILINGS	TEXTURE	TEXTURED COATING		SEALED	GC463 / 2	NO ASBESTOS DETECTED			-					
ITEMS SHOWN BELO	W HAVE BEEN A	SSESSED	ON SITE B	Y THE ASBEST	OS SURVEYOR 8	ARE CONFIRMI	ED NOT	то ве	ACM's.					
LOCATION DESCRIPTION	MATERIAL	MATERIAL LOG		CRIPTION	MATERIAL	LOCATIO	N DESC	RIPTIO	ON MATERIAL					
EXTERNAL SERVICE DUCT PANEL TO RHS OF FRONT ENTRANCE	PLYWOOD & SUPALUX	(GROUND FLOO	OR TILES	QUARRYS									
GROUND FLOOR INTERNAL DOOR & WINDOW TRANSOM PANELS	PLYWOOD	YWOOD		SCIAS	PLYWOOD									
GROUND FLOOR METER CUPBOARD	STEEL	EEL		DFFIT	PLYWOOD									
GROUND FLOOR METER CUPBOARD – BACKBOARD	PLYWOOD	YWOOD FLAT 12		R FRAME SEAL	SILICONE									
GROUND FLOOR FLAT ROOF	MINERAL FELT	FLATS 8,	9,10,11 – FRON SEAL	NT DOOR FRAME	NO VISIBLE SEALANT									

Sample Locations		Property Address 14-18 Bishops Close, Smethwick, B66 2RD.												
LOCATION		MATERIAL			QTY	SURFACE TREATMEN		SAMPLE RESULT		HSE NOTIF Y	TIF §		ACTION TAKEN ON CONTRACT	
IF DURING THE COURSE OF WOR	K SUSP	ECTED A	CM'S AR	RE IDI	ENTIFIE	THAT ARE NO	OT CONTAINED	wit	THIN THIS REP	ORT ST	OP W	ORK & S	EEK ADVICE	
COMMUNAL WALLS		TEXTURED COATING		IG	-	SEALED	GC464 / 1		NO ASBESTOS DETECTED	-	-		-	
COMMUNAL CEILING		TEXTURED COATING		IG	-	SEALED	GC464 / 2		NO ASBESTOS			-		
ITEMS SHOWN BELO	W HAV	E BEEN A	SSESSE	D ON	I SITE B	Y THE ASBEST	OS SURVEYOR	R & A	RE CONFIRME	D NOT	то ве	ACM's		
LOCATION DESCRIPTION	MAT	TERIAL LOCA		CATI	ATION DESCRIPTION		MATERIAL		LOCATION DESCRIPTION		ON	MATERIAL		
GARAGE SOFFIT	PLY				DOOR AND WINDOW COMBI TRANSOM PANELS		PLYWOOD							
GARAGE FASCIAS	PLY	YWOOD GF		GRO	GROUND FLOOR TILES		QUARRYS							
EXTERNAL SERVICE DUCT PANEL TO LHS OF FRONT ENTRANCE DOOR	PLY	YWOOD GRO		ROUND FLOOR FLAT RO		LAT ROOF	MINERAL FEL	Т						
GROUND FLOOR METER CUPBOARD	S	TEEL	EEL FLAT 17 -		- FRONT DOOR FRAME		SILICONE							
GROUND FLOOR METER CUPBOARD – BACKBOARD	PLY	/WOOD FLATS 1			S 14,15,16,18 – FRONT DOOR FRAME SEAL		NO VISIBLE SEALANT							