
Fire Risk Assessment

Elmcroft



Windmill Lane, Smethwick, B66 3JN

Date Completed: 25/09/2023 Review Period: 12 months Officer: A. Smith Fire Risk Assessor Checked By: J Blewitt Team Lead Fire Safety & Facilities

Current Risk Rating = Tolerable



Subsequent reviews

Review date	Officer	<u>Comments</u>

Contents

Section 0	Introduction	
Section 1	Significant Findings (executive summary)	

Section 2	People at Significant Risk of Fire
Section 3	Contact Details
Section 4	Description of Premises
Section 5	Building Plan
Section 6	External Envelope
Section 7	Means of Escape from Fire
Section 8	Fire Detection and Alarm Systems
Section 9	Emergency Lighting
Section 10	Compartmentation
Section 11	Fire Fighting Equipment
Section 12	Fire Signage
Section 13	Employee Training
Section 14	Sources of Ignition
Section 15	Waste Control
Section 16	Control and Supervision of Contractors and Visitors
Section 17	Arson Prevention
Section 18	Storage Arrangements
Section 19	Additional Control Measures; Fire Risk Assessment – Level 2 Action Plan
<u>Appendix 1</u>	Significant Hazards on Site and Information to be provided for the Fire Service Risk Rating of Block

Section

Introduction

The <u>Regulatory Reform (Fire Safety) Order 2005 (RR(FS)O)</u> places a legal duty on landlords to complete a fire risk assessment (FRA).

Specifically, RR(FS)O article 9. — (1) "The responsible person must make a suitable and sufficient assessment of the risks to which relevant persons are exposed for the purpose of identifying the general fire precautions he needs to take to comply with the requirements and prohibitions imposed on him by or under this Order".

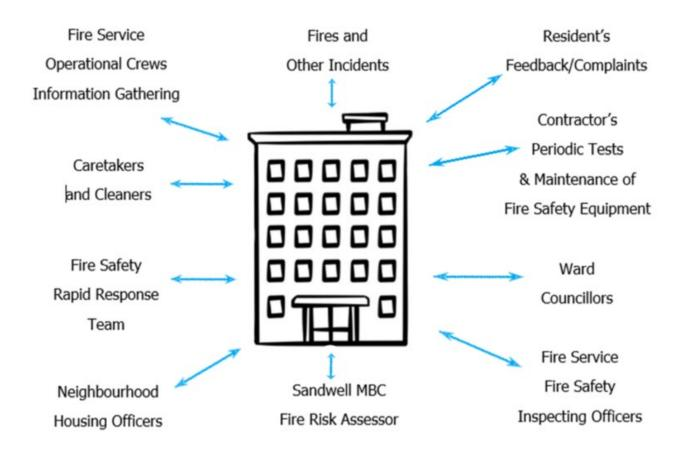
This fire risk assessment has been written to comply fully with the above legislation which is enforced locally by West Midlands Fire Service. If required, complaints can be made to them by telephone on 0121 380 7500 or electronically on <u>https://www.wmfs.net/our-services/fire-safety/#reportfiresafety</u>. In the first instance however, we would be grateful if you could contact us directly via <u>https://www.sandwell.gov.uk/info/200195/contact_the_council/283/feedb</u> ack_and_complaints_or by phone on 0121 569 6000.

The date of the fire risk assessment is on the front page, followed by any subsequent reviews. A recurring time frame is not set in legislation, but the Council will as a minimum review:

- High Risk Residential Buildings annually
- Other Buildings every 3 years

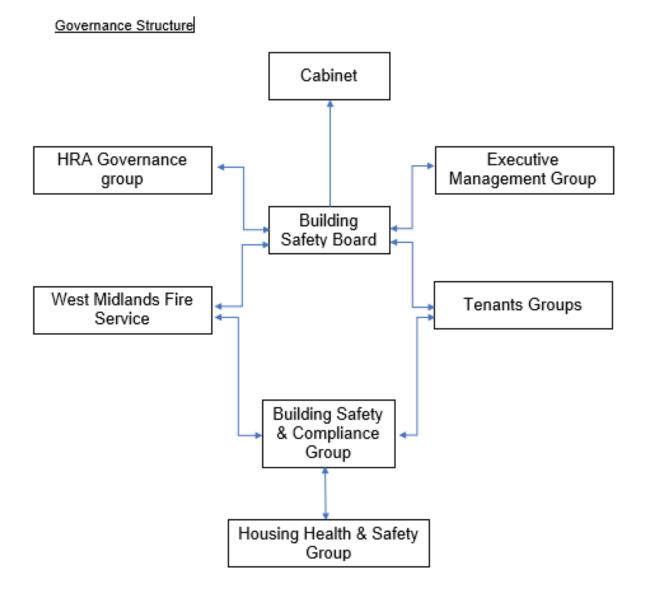
The council has procedures and policies in place that will trigger a review of the fire risk assessment. This then is recorded on the fire risk assessment. If the review suggests the fire risk assessment is not currently suitable and sufficient, then a new fire risk assessment will be undertaken and become the current fire risk assessment. The previous fire risk assessment will be retained in the building safety case for that building.

The following diagrams illustrate those procedures and persons that support the effective planning, organisation, control, monitoring and review of the preventive and protective measures. This information is provided as required under the RR(FS)O.



The above processes and procedures are overseen by the Fire Safety, Manager who reports to the Head of Building Safety

These managers attend the Building Safety and Compliance Group for scrutiny which is part of the governance structure below.



To summarise the fire risk assessment, in this scenario the RR(FS)O requires the prescribed information to be recorded. The prescribed information is the significant findings of the fire risk assessment and those groups or persons especially at risk from fire. This is recorded here in <u>section 1</u>. Also required to be recorded under article 11, are the fire safety arrangements for the planning, organisation, control, monitoring and review of the preventative and protective measures. The information shown above is part of this requirement.



Significant findings

The significant findings (executive summary) of the fire risk assessment include those measures that have been or will be undertaken by the responsible person in order to comply with the RR(FS)O 2005. Groups of people especially at risk of fire include such people as remote or lone workers, at risk due to layout of the building, visitors and contractors unfamiliar with the building layout as well as those with physical, sensory or mental health issues.

A third requirement that under the order must be recorded is the fire safety arrangements. This is the effective planning, organisation, control, monitoring and review of the preventive and protective measures. These are shown in the introduction.

Significant findings

Include a brief summary of protective and preventative measures where relevant along with any issues found;

The escape strategy is '**Stay Put Unless'.** This means in the event of a fire in your flat you should evacuate. If there is a fire elsewhere in the building you should stay put unless you are affected by fire, smoke or you have been advised by the emergency services to leave.

Section number	Section Area	Individual Risk Level
Section 6	External Envelope Brick to 1st floor level– Ibstock Rocksheild brick slips. Above 1 st floor mixture of insulated Wetherby mineral wool render (Fire Classification A1) and high density Rockpanel board panels (Fire Classification A1)	Trivial
Section 7	Means of Escape from Fire	Tolerable

	There is 1 protected staircase that provide's a suitable means of escape. All communal doors along the means of escape are self-closing nominal fire doors with combined intumescent strips / cold smoke seals & vision panels. There are 2 final exit doors.	
Section 8 Section 9	 Fire Detection and Alarm Systems Fire detection within flats is installed to LD2 standard with smoke detectors to the hall / lounge and a heat detector within the kitchen. Automatic opening vents are installed to the stairwell on floor 14. A deluge system is provided to the bin store. Emergency Lighting The premises have a sufficient emergency / escape lighting system. 	Trivial. Trivial
Section 10	Compartmentation The building is designed to provide as a minimum 1-hour vertical fire resistance and 1- hour horizontal fire resistance. All doors are minimum 30-minute nominal fire doors with intumescent strips & cold smoke seals, including those in 1-hour rated walls.	Tolerable

Section 11	Fire Fighting Equipment	Trivial
	The dry riser serves all floors from Ground to the 14 th Floor.	
	There is a C02 fire extinguisher within the lift motor room.	
	There is a deluge system in the bin store.	
	Maintenance contracts are in place to service the dry riser twice yearly and the fire extinguisher annually.	
Section 12	Fire Signage	Trivial
	Sufficient signage is displayed throughout the building.	
Section 13	Employee Training	Trivial
	All staff receive basic fire safety awareness training.	
Section 14	Sources of Ignition	Tolerable
	The fixed electric tests should be done every 5 years, last test date: 20/07/2023.	
	Evidence of smoking within staircase.	
Section 15	Waste Control	Trivial
	Regular checks by Caretakers minimise risk of waste accumulation.	
	Refuse containers are secured within the bin store.	

Section 16	Control and Supervision of Contractors and Visitors Contractors are controlled centrally, and hot works permits are required where necessary.	Trivial
	,	
Section 17	Arson Prevention	Trivial
	A door entry system prevents unauthorised access.	
	Perimeter lighting is in place.	
	CCTV is in operation.	
Section 18	Storage Arrangements	Trivial
	There is a cleaner's store in located in the entrance lobby.	
	Residents instructed not to bring L.P.G cylinders into block.	

Risk Level Indicator

The following simple risk level estimator is based on commonly used risk level estimator:

Likelihood of fire	Potential consequences of fire		
	Slight harm	Moderate harm	Extreme harm
Low	Trivial risk	Tolerable risk	Moderate risk
Medium	Tolerable risk	Moderate risk	Substantial risk
High	Moderate risk	Substantial risk	Intolerable risk

Considering the fire prevention measures observed at the time of this risk assessment, it is considered that the hazard from fire (likelihood of fire) at these premises is:

Low \Box Medium \boxtimes High \Box

In this context, a definition of the above terms is as follows:

LowUnusually low likelihood of fire because
of negligible potential sources of ignition.MediumNormal fire hazards (e.g. potential ignition
sources) for this type of occupancy, with
fire hazards generally subject to
appropriate controls (other than minor
shortcomings).

HighLack of adequate controls applied to
one or more significant fire hazards,
such as to result in significant increase
in likelihood of fire.

Considering the nature of the premises and the occupants, as well as the fire protection and procedural arrangements observed at the time of this fire risk assessment, it is considered that the consequences for life safety in the event of fire would be:

Slight Harm \square Moderate Harm \square Extreme Harm \square

In this context, a definition of the above terms is as follows:

Slight harm	Outbreak of fire unlikely to result in serious injury or death of any occupant (other than an occupant sleeping in a room in which a fire occurs).
Moderate harm	Outbreak of fire could foreseeably result in injury including serious injury) of one or more occupants, but it is unlikely to involve multiple fatalities.

Extreme harm

Significant potential for serious injury or death of one or more occupants.

Accordingly, it is considered that the risk to life from fire at these premises is:

Trivial \Box Tolerable \boxtimes Moderate \Box Substantial \Box Intolerable \Box

Comments

In conclusion, the likelihood of a fire is at a medium level of risk prior to the implementation of the action plan because of the potential fire hazards that have been highlighted within the risk assessment, including evidence of smoking within the staircase.

After considering the use of the premise and the occupants within the block, the consequences for life safety in the event of a fire would be slight harm. This is due to there being sufficient compartmentation to include nominal 30 minute fire doors with intumescent strips and cold smoke seals to flat entrances, communal doors and service cupboards, combined with suitable smoke detection to LD2 standard within flats, automatic smoke ventilation system to the head of the staircase and a Stay Put – Unless policy.

Overall, the level of risk at the time of this FRA is tolerable, this will be lowered to trivial once recommended actions have been completed.

A suitable risk-based control plan should involve effort and urgency that is proportional to risk. The following risk- based control plan is based on one that has been advocated for general health and safety risks:

Risk level	Action and timescale
Trivial	No action is required, and no detailed records need to be kept.

Tolerable	No major additional fire precautions required. However, there might be a need for reasonably practicable improvements that involve minor or limited cost.
Moderate	It is essential that efforts are made to reduce the risk. Risk reduction measures, which should take cost into account, should be implemented within a defined time period. Where moderate risk is associated with consequences that constitute extreme harm, further assessment might be required to establish more precisely the likelihood of harm as a basis for determining the priority for improved control measures.
Substantial	Considerable resources might have to be allocated to reduce the risk. If the premises are unoccupied, it should not be occupied until the risk has been reduced. If the premises are occupied, urgent action should be taken.
Intolerable	Premises (or relevant area) should not be occupied until the risk is reduced.

(Note that, although the purpose of this section is to place the fire risk in context, the above approach to fire risk assessment is subjective and for guidance only. All hazards and deficiencies identified in this report should be addressed by implementing all recommendations contained in the following action plan. The fire risk assessment should be reviewed regularly.)

Section

People at Significant Risk of Fire

Persons at significant risk of fire does not just refer to those people with physical, sensory or mental health issues. It also includes those at risk due to the layout or features of the building such as inner rooms or

dead-end conditions. Persons may also be at risk due to remote or lone working.

The RR(FS)O requires that these people are identified in any fire risk assessment.

Sandwell Council takes the health, safety and wellbeing of its colleagues, contractors, residents and leaseholders seriously. It is our policy to exceed, where possible, the minimum health and safety requirements of the law.

Residents are responsible for letting us know whether they might need a Personal Emergency Evacuation Plan (PEEP). The Resident Engagement Officers (Fire Safety) will conduct an assessment visit upon request. Any risk-reduction measures that are found where a PEEP is necessary and completed will be documented and taken quickly. With the consent of the resident, we will make a referral for West Midlands Fire Service to conduct a Safe and Well visit.

When a PEEP is in place, the relevant information will be kept in the secure Premise Information Box (High Rise Buildings only), which is set up to help WMFS in an emergency. The data is classified as level 1, which means it complies with the General Data Protection Regulations.

Property No	Referral date	Date completed	Review date	Additional observations



Contact Details

The Chief Executive of Sandwell Metropolitan Borough Council has ultimate responsibility for the site as the responsible person identified by the RR(FS)O 2005.

The Chief Executive has put a structure in place to support the management of the site.

This includes the role of Building Safety Manager who has duties as defined within the Regulatory Reform (Fire Safety) Order 2005.

The contact names to support the management of the site are as follows:

Chief Executive Shokat Lal

Interim Director of Housing Dean Epsom

Assistant Director Building Compliance Phil Deery

Fire Safety Manager

Tony Thompson

Team Lead Fire Safety Jason Blewitt

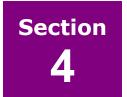
Fire Risk Assessor(s)

Carl Hill Louis Conway (Trainee) Anthony Smith

Resident Engagement Officer - Fire Safety Lee Mlilo Abdul Monim Khan

Housing Office Manager Susan Geddes

Please note, the above details are correct at the time of the production of the risk assessment and may be subject to change



Description of Premises

Elmcroft Windmill Lane Smethwick B66 3JN

Description of the Property

The high-rise block was constructed in 1966. The block consists of 15 storeys (inclusive of the ground floor).

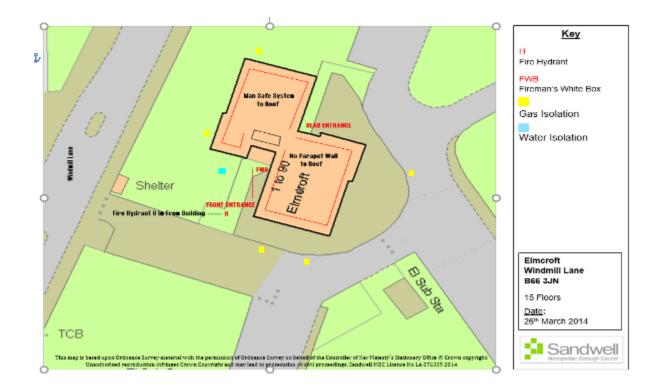
Each of the floors contains 6 number dwellings apart from the ground floor which contains 5 dwellings as one dwelling is used as a meeting room and caretaker facility.



The block has a main entrance to the front elevation and a further entrance/ exit located on the rear elevation. Both front and rear entrances have door entry system with a fob reader installed

The fire fighters white box is located to the right-hand side of the front main entrance.

The gas risers have been de-commissioned by Cadent, so there is no live gas supply in the block.



The communal electricity supply can be isolated from the ground floor electric room adjacent to the entrance.


The supplies to the flats are contained within the two riser cupboards (one on each wing).

Each flat can be isolated independently from within their respective property.

There are two lift cars that serve alternate floors. The capacity for each lift is 8 persons or 630kg.



The motor room is located within the main roof void. Access to motor room via a steel gate secured with suited 54 lock



Then utilise the metal stairs leading from 14th floor, then through a full height door (secured with suited 54 locks) into roof space.

The communal areas are subject to the Regulatory Reform (Fire Safety) Order 2005.

The enforcing authority is West Midlands Fire Service.

High/Low Rise	High Rise
Number of Floors	15
Date of Construction	1966
Construction Type	Wates
Last Refurbished	2015 / 2016
External Cladding	Brick to 1st floor level– lbstock
	Rocksheild brick slips.
	Above 1 st floor mixture of
	insulated Wetherby mineral wool
	render (Fire Classification A1) and
	high density Rockpanel panels
	(Fire Classification A1)
Number of Lifts	Two
Number of Staircases	One
Automatic Smoke Ventilation to	Yes
communal area	
Fire Alarm System	Yes (covering staircase)
Refuse Chute	Yes
Access to Roof	Access to motor room via metal
	stairs leading from 14 th floor then
	through a full height door into roof
	space.
Equipment on roof (e.g. mobile	Photovoltaic panels.
phone station etc)	

The main entrance to the front elevation has a door entry system with a fob reader installed. The entrance to the rear elevation is accessed by the installed fob reader. The front and rear entrance has a firefighter override by use of a drop latch key.



There is a firefighter's white box externally to the right -hand side of the main entrance to the front of the building. The box contains keys for the building and is secured with a bridge-door padlock.



There is a Secure Premise Information Box (PIB) located on the ground floor adjacent to the lifts. It is a Gerda box that utilises a standard WMFS suited key. The PIB contains floor plans, vertical plans, orientation plans, information for WMFS and documents for those with vulnerabilities who may require additional consideration if there is a fire incident (PEEP).



All floors are served with one of two lift cars and one staircase. The lift motor room is within brick masonry construction within the roof void.



Access to the lift motor room is obtained via a steel gate secured with suited 54 lock. Then utilise the metal stairs leading from 14th floor, then through a full height door (secured with suited 54 locks) into roof space.



Access to the roof area is gained via doors from top of the metal staircase.



The communal, any workplace areas and the external envelope of the building are subject to the Regulatory Reform (Fire Safety) Order 2005 as confirmed by the Fire Safety Act 2021.

The enforcing authority is West Midlands Fire Service.

Orientation Plan



On arrival Information (for WMFS)

Address: 1-90 ELMCROFT, WINDM	ILL Survey date: 18/04/2023	ON ARRIVAL INFORMATION
LANE, SMETHWICK, B66 3JP		
BUILDING LAYOUT	<u>I</u>	
BOILDING LATOOT		
Size: Width, breadth and height		
Construction	Brick to 1st floor level- ibstock Rocksheild brick slips. Above 1" floor mixture of insulated Wetherby mineral	
	wool render (Fire Classification A1) and high density Rockpanel laminate board panels (Fire Classification A1)	
Number of floors	15 including ground floor	
Layout	The block consists of 15 storeys (inclusive of the ground floor) Each of the floors contains 6 number dwellings	
	with a roof space accessed via steel stairs. The ground floor consists of an entrance lobby, lift lobby , 6 flatted accommodation, caretakers office/ break	
	room.	y, lift lobby , 6 natted accommodation, caretakers office/ break
		oint at the front elevation and a further access point at the rear
	the block. Both access points have a drop late	
		The lifts serve alternate floors and the staircase serves all floors
	Root /motor room accessed via a steel stairca lock.	ise on the 14 th floor behind a steel caged area locked via a suited
	Stairwell is protected with good compartmen	tation provided and openable windows for ventilation
	The block is split in the middle via the lift lobby areas with 3 flats to the left and right-hand sides of the lobby	
	compartmented via a FD30S timber door.	
Lifts	2 lifts that serve alternate floors. Both lifts ca located on the ground floor.	n be accessed from the ground floor lift lobby. Lift override switc
Types of entrance doors	Flat entrance doors are FD30s Permadoor con	istruction.
Rubbish chutes/ bin rooms	Yes, secured behind FD30s timber doors and with natural ventilation coming by means of louver vents	
Common voids	No	
Access to roof/ service rooms	Access to motor room via metal stairs leading	; from 14 th floor then through a full height door into roof space.
	There is a sky light from the roof space that p	rovides access out on to the roof.
Occupants	Approx. 180 based on an average of 2 occupa	nts per flats (90 flats)
Evacuation strategy		Put Unless'. This means in the event of a fire in your flat you should Iding you should stay put unless you are affected by fire or smoke
Fire alarm/ evacuation alarm		e is a fire alarm panel located within the main entrance fover tha
	provides detection to the lift shaft area, rest of	of the building consisting of Early warning limited to hard wire or
Caretaker/ concierge	battery smoke alarms within each of the resid Caretaking/cleaning service that conducts reg	
FIREFIGHTING SYSTEM		-
FIREFIGHTING SYSTEM	15	
Water supplies		e building, fire hydrant / water isolation points located on the es the building outlet located on the floor plans provided
Fire mains		e ground floor of the block and can be located on the floor plans
	No firefighting lifts/shafts however there are	· .
Firefighting shafts		• •
Smoke control vents		ed adjacent to the repeater panel in the ground floor lobby. There the stairs on 14th floor Automatic smoke ventilation is employed,
		he staircase on 14th floor. Each chute room contains louver vents
Sprinkler system	A drenching system is provided to the refuse	chute bin store
DANGEROUS SUBSTA	NCES	
	LIFT MOTOR ROOM ROOF - BITUMEN - 14 m ³	(FALED
Location, type, and quantity		' - SEALED XTURED COATING - PAINT SEALED – PRESUMED – CHRYSOTILE
	Ceilings have been over-boarded	ATONED CONTING - PAINT SEALED = PRESUMED = CHRYSUILE

	FRONT ENTRANCE ROOF – ASPHALT BALCONY SURFACE - ASPHALT	
SERVICES		
,	The communal electricity supply can be isolated from the ground floor electric room adjacent to the entrance.	
Gas	The gas risers have been de-commissioned by Cadent, so there is no live gas supply in block	

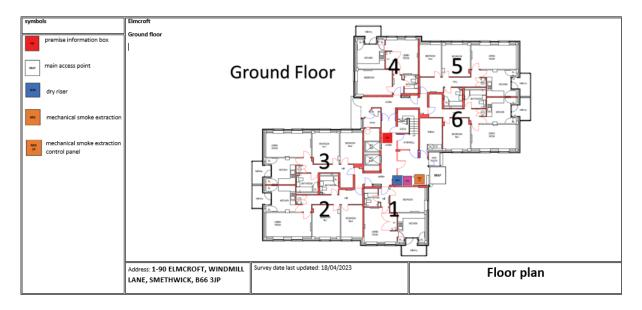
Persons at Risk

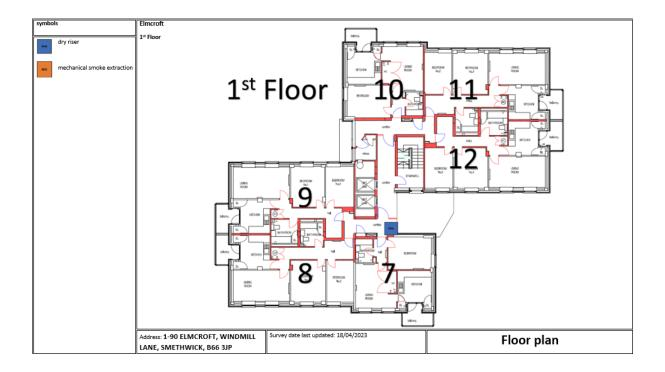
Residents / Occupants of 89 flats, Visitors, Sandwell MBC employees, Contractors, Service providers (e.g. meter readers, delivery people etc) Statutory bodies (e.g. W.M.F.S, Police, and Ambulance)

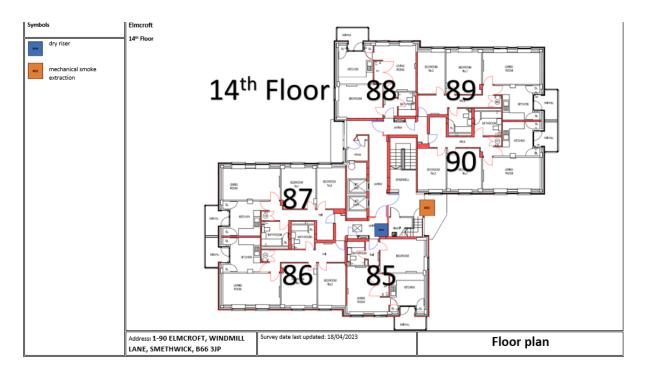


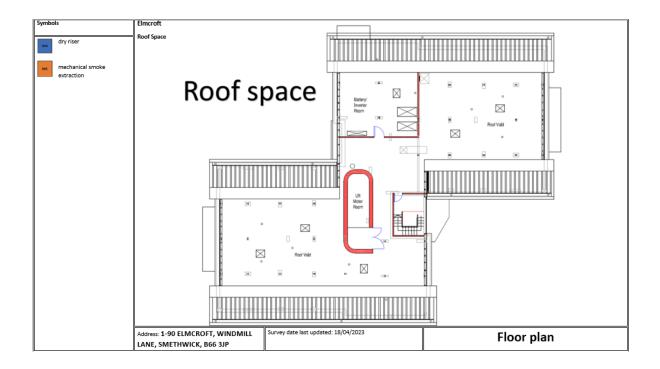
A typical floor layout showing horizontal lines of compartmentation, lift shafts, dry riser installation and AOVs etc.

The plans have been shared with WMFS electronically via their portal.









Section 6

External envelope

Following the introduction of the Fire Safety Act 2021, consideration needs to be given to the external envelope of the building for any fire risk. This predominantly means the external wall construction including any insulation filler. It also includes balconies and any other fixtures as well as doors and windows.

Details of the external wall construction have been provided to the fire service via the WMFS portal in line with fire safety regulations 2022

Provide a breakdown of the materials used and whether these or their combination or application present an acceptable level of fire risk.

The addition of screening to some balconies could potentially support the surface spread of flame in those areas which is an unnecessary risk. Once this is removed the level of risk presented by materials present to the external envelope of this building would become trivial.

- 1) Elmcroft has 3 separate areas of cladding consisting of;
 - Rockwool (non-combustible) insulated brickwork ground to first floor.



• Wetherby mineral wool render (Fire Classification A1) and high density Rockpanel panels (Fire Classification A1)



2) Each flat within the block has access to an individual winter garden balcony. These are cantilevered concrete floors with an aluminium and glass construction.



3) All windows are double glazed units housed in aluminium frames. Timber frames were noted internally within the staircase.





Means of Escape from Fire

1) The site has a single staircase, of width 1050mm, that provides a means of escape.



2) All corridors are of adequate width (at least 1050mm) and will be maintained clear to that width as a minimum.



3) The means of escape from flats are dead ends. The un- ventilated corridors are less than 4.5 metres.



4) The means of escape are protected to prevent the spread of fire and smoke.

5) The communal landing / staircases are protected by use of selfclosing 44mm nominal timber 30 minute fire doors with vision panels & intumescent strips / cold smoke seals.



- 6) All communal doors are fitted with automatic closing devices that are checked on a regular basis by Caretaking Teams as part of their checks. Defective closing devices are replaced either by the Caretaking Team(s) or the in-house repairs team(s).
- 7) All communal fire doors are subject to a 12-week check by the Fire Safety Rapid Response Team.
- 8) The final exit doors have door entry systems installed. These systems are designed to fail safe i.e. door unlocked in the event of a power failure. This prevents residents being locked in or out of the building.



- 9) Automatic smoke ventilation is employed. This is tested, inspected and maintained by a competent procured contractor in accordance with BS7346. The frequency for the maintenance checks are twice per year (April and October) of each calendar year.
- 10) Automatic smoke ventilation is installed to the two windows at the head of the staircase on the 14th floor. The controls and repeater

panel are located in the ground floor lobby. A further reset switch is located at the top of the stairs on the 14th floor.



11) The chute room doors on each floor are 44mm nominal 30 minute fire doors with combined intumescent strips & cold smoke seals and overhead self-closing devices. The chute room on each floor has louvres to provide natural ventilation.



12)Communal windows can only be opened with the use of a key or by operating the automatic smoke vents. The timber windows to the staircase do not require a key.



- 13)Communal areas are kept free of flammable items. The communal areas are checked on a regular basis by Caretaking / Cleaning teams 365 days per year and all items of rubbish are immediately removed. There is also an out of hour's service that allows combustible items of furniture / rubbish to be removed.
- 14)Individual floor mats were noted outside some flats. Fire rating of the mats is unknown but deemed to be of low risk.
- 15)Emergency lighting is provided to communal landings and stairs. Checks are done on a monthly basis by Sandwell MBC in house electrical team or approved contractor.
- 16)Dry riser outlets on lobbies are not housed in service cupboards but deliveries are secured by cable tie.



17)Service cupboards located within the corridors are 54mm nominal fire doors with intumescent strips and cold smoke seals secured with type 54 suited mortice locks.



18)The surface coatings to the communal areas are Class 0 rated.

- 19)The building has sufficient passive controls that provide effective compartmentation in order to support a Stay Put-Unless Policy. Therefore, residents are advised to remain in their flat unless the fire directly affects them or they are asked to leave by the emergency services.
- 20)Individual flat doors are self-closing nominal 30-minute composite fire door sets with intumescent strips, cold smoke seals and selfclosing devices. Doors are manufactured by Permadoor or Nationwide. Timber doors were noted to flats: 88, 83, 78, 57, 48, 47, 46, 29, 9 and 3.



- 21)Access is gained to a sample of properties as part of the fire risk assessment to ensure the doors have not been tampered with by residents etc. Flats accessed were: 5, 8, 27, 40, 63, 71, 82
 - a) Flat 5 Door not positively shutting against latch. Selfcloser requires adjustment.



- b) Flat 40 Rear plate required to letterbox.
- c) Flat 63 Combined smoke seal partially missing to door frame. Combined strip and seal to be inserted.
- d) Flat 71 Door not shutting positively against latch. Selfcloser to be adjusted.
- e) Flat 82 Door Not positively shutting against latch. Tenant has replaced letterbox with non fire resisting type. Fire resisting letterbox required and self-closer to be adjusted.
- 22) A push chair is stored outside flat 61, floor 10, this is combustible and therefore should be removed from the common area.



23) Sterling board has been fixed to the inside of the curtain walling to the staircase on floors 13 and 10 as a repair measure. This should be removed or covered as combustible and not a suitable material for this location. A cement board would be an acceptable option to cover the Stirling board until permanent repair undertaken.



24) The lift doors at ground floor have no fire separation from the flats on the left-hand side of the building. The installation of a fire resisting door and partition should be considered as part of future works programme.



Good housekeeping is fundamental to reducing risk in blocks of flats. Controlling the presence of combustible materials and ignition sources not only reduces the potential for accidental fires to start and develop in the common parts, it also significantly reduces the scope for deliberate fires. It also ensures escape routes are free of obstructions that might hinder the evacuation of people from the building and access for fire-fighters.



Fire Detection and Alarm Systems

- 1) Early warning is limited to hard wire or battery smoke alarms within each of the resident's flats. The equipment is subjected to a cyclical test.
- 2) Based on the sample of properties accessed during the fire risk assessment the smoke alarms within resident's flats are installed to an LD2 & LD3 Standard.

Flat 5 – Meeting Room. Detectors to hall, lounge kitchen (Heat)LD2 Flat 8 – Two detectors in hall, one in lounge, kitchen (Heat) LD2 Flat 27 –Two Detectors in hall, one in lounge, kitchen (Heat) LD2 Flat 40 –Two Detectors hall, one in lounge, kitchen (Heat) LD2 Flat 63 –Two Detectors hall, one in lounge, kitchen (Heat) LD2 Flat 71 – Two Detectors hall, one in lounge, kitchen (Heat) LD2 Flat 82 – Two Detectors hall, one in lounge, bedroom, kitchen (Heat) LD2

LD1 all rooms except wet rooms LD2 all-risk rooms e.g. Living Room, Kitchens and Hallway. LD3 Hallway only

- 3) There is no effective means for detecting an outbreak of fire to communal areas. The reason for this are:
 - I. Such systems may get vandalised.
 - II. False alarms would occur.
 - III. A Stay Put Unless policy is in place
- 4) A deluge system is provided to the refuse chute bin store. An approved contractor maintains the system. The frequency for the maintenance checks are twice per year (April and October) of each calendar year.





1) The premises has a sufficient emergency / escape lighting system in accordance with BS 5266 and has test points strategically located.



- 2) The self-contained units are provided to the communal landings, stairs and lift motor room and meeting room at ground floor..
- 3) All installed equipment is checked and tested on a monthly basis by Sandwell MBC in house electrical team or approved contractor, in accordance with current standards.





This section should be read in conjunction with Section 4

- 1) The building is designed to provide as a minimum 1-hour vertical fire resistance and 1-hour horizontal fire resistance around flats stairwells and lift shafts. All doors are 30-minute fire resistant with cold smoke seals, including those in 1-hour rated walls.
- 2) The premise has sufficient compartmentation to limit the travel and effect of smoke and flame in event of a fire. Whilst the existing fire stopping is fit for purpose, there is a cyclical programme to ensure fire stopping as not been compromised by third parties and where applicable enhance the fire stopping.
- 3) All communal doors are fitted with automatic closing devices that are checked on a regular basis by Caretaking Teams as part of their checks. Defective closing devices are replaced either by the Caretaking Team(s) or the in-house repairs team(s).
- 4) All communal fire doors are subject to a 12-week check by the Fire Safety Rapid Response Team.
- 5) All service cupboards to communal landings are locked with suited 54 mortice locks.



6) A variety of methods / materials have been used to achieve firestopping including Rockwool, fire rated sponge and intumescent pillows.

	F	ire S	Stop	ping	Mat	teria	s		Fire	Stop		j Mal	teria	\$	F	ire S		ping	Mat	eria	s	F	ire	Stop	ping	Mat	erial	s	F	ire S		oing	Mat	erial	s	F	ire S		oing	Mate	erial	s
Floo r No	Supalux	Fire Batt	Intumescent Sponge	Fire Foam	Fire Mastic	Rockwool	Fire Pillars	Supalux	Fire Batt	Intumescent Sponge	Fire Foam	Fire Mastic	Rockwool	Fire Pillars	Supalux	Fire Batt	Intumescent Sponge	Fire Foam	Fire Mastic	Rockwool	Fire Pillars	Supalux	Fire Batt	Intumescent Sponge	Fire Foam	Fire Mastic	Rockwool	Fire Pillars	Supalux	Fire Batt	Intumescent Sponge	Fire Foam	Fire Mastic	Rockwool	Fire Pillars	Supalux	Fire Batt	Intumescent Sponge	Fire Foam	Fire Mastic	Rockwool	Fire Pillars
В								Г																																		
G								Г			1							1	✓	1										✓	✓	✓	✓									
1										1	1	✓	1				✓	1	✓	1										1		~	✓	✓								
2										1	✓	✓	✓				✓	✓	✓	✓										✓		✓	✓	~								
3										1	1	✓	1				✓	1	✓	1																						
4										1	✓	✓	✓				✓	✓	\checkmark	✓										✓		✓		✓								
5										✓	✓		✓				✓	✓	✓	✓										✓	✓	✓	✓	✓								
6										1	✓	✓	\checkmark				✓	✓	✓	✓										\checkmark	\checkmark	~	\checkmark									
7										✓	✓	✓	✓			✓		✓	✓											✓	✓	✓	✓	✓								
8										✓	✓		✓				✓	✓		✓										✓	\checkmark	✓	\checkmark									
9										1	1	✓					✓	✓	✓	✓										✓	✓	✓	✓									
10										✓	✓	✓					✓	✓	✓	✓										✓	✓	✓	✓	✓								
11										1	✓	✓	✓				✓	✓	✓	✓										✓	✓	~	✓									
12								⊢		1	1	-	✓				✓	✓	✓	✓										✓	✓	~	✓									
13										✓	✓	✓	✓				✓	✓	✓	✓										✓		✓	✓	✓								
14										1	✓	✓					✓	✓	✓												✓	~	✓									
15																																_										
16																																_										
17																																										

- 7) The fire stopping / compartmentation is subject to a 12-week check by the Fire Safety Rapid Response Team.
- 8) Any remedial works arising from the fire stopping / compartmentation check(s) will be actioned immediately by the Fire Safety Rapid Response Team.
- 9) Individual flat doors are nominal 44mm self-closing fire doors of composite construction with intumescent strips, cold smoke seals and self-closing devices. These doors are manufactured by Permadoor or Nationwide. Flats: 88, 83, 78, 57, 48, 47, 46, 29, 9 and 3 are currently nominal timber fire doors.

Elmcroft 1-90 (0&E) Elmcroft 1-90 (0&E)	DW535000093 DW535000094 DW535000095 DW535000096 DW535000097 DW535000098 DW535000099	Elmcroft 1-90 (o&e);Windmill Lane;Smethwick;West Midlands; 1 Elmcroft;Windmill Lane;Smethwick;West Midlands; 2 Elmcroft;Windmill Lane;Smethwick;West Midlands; 3 Elmcroft;Windmill Lane;Smethwick;West Midlands; 4 Elmcroft;Windmill Lane;Smethwick;West Midlands;	High Rise Block Occupied Occupied Occupied Occupied	Permadoor Permadoor Permadoor	Glazed Glazed Glazed
Elmcroft 1-90 (O&E) Elmcroft 1-90 (O&E)	DW5350000094 DW5350000095 DW5350000096 DW5350000097 DW5350000098 DW5350000099	2 Elmcroft;Windmill Lane;Smethwick;West Midlands; 3 Elmcroft;Windmill Lane;Smethwick;West Midlands;	Occupied Occupied	Permadoor Permadoor	
Elmcroft 1-90 (O&E) Elmcroft 1-90 (O&E)	DW5350000095 DW5350000096 DW5350000097 DW5350000098 DW5350000099	3 Elmcroft;Windmill Lane;Smethwick;West Midlands;	Occupied	Permadoor	
Elmcroft 1-90 (O&E) Elmcroft 1-90 (O&E)	DW5350000096 DW5350000097 DW5350000098 DW5350000099				
Elmcroft 1-90 (O&E) Elmcroft 1-90 (O&E)	DW5350000097 DW5350000098 DW5350000099	styre and some some some some some some some some		Permadoor	Glazed
Elmcroft 1-90 (O&E) Elmcroft 1-90 (O&E)	DW5350000098 DW5350000099	5 Elmcroft:Windmill Lane:Smathwick:West Midlands:		Permadoor	Glazed
Imcroft 1-90 (O&E) Imcroft 1-90 (O&E)	DW5350000099	5 Elmcroft;Windmill Lane;Smethwick;West Midlands;	Occupied	Permadoor	
Imcroft 1-90 (O&E) Imcroft 1-90 (O&E)		6 Elmcroft;Windmill Lane;Smethwick;West Midlands;	Occupied		Glazed
Imcroft 1-90 (O&E) Imcroft 1-90 (O&E) Imcroft 1-90 (O&E) Imcroft 1-90 (O&E) Imcroft 1-90 (O&E) Imcroft 1-90 (O&E) Imcroft 1-90 (O&E)		7 Elmcroft;Windmill Lane;Smethwick;West Midlands;	Occupied	Permadoor	Glazed
Imcroft 1-90 (O&E) Imcroft 1-90 (O&E) Imcroft 1-90 (O&E) Imcroft 1-90 (O&E) Imcroft 1-90 (O&E) Imcroft 1-90 (O&E)		8 Elmcroft;Windmill Lane;Smethwick;West Midlands;	Occupied	Permadoor	Glazed
Imcroft 1-90 (O&E) Imcroft 1-90 (O&E) Imcroft 1-90 (O&E) Imcroft 1-90 (O&E) Imcroft 1-90 (O&E)	DW5350000101	9 Elmcroft;Windmill Lane;Smethwick;West Midlands;	Occupied	Permadoor	Glazed
Imcroft 1-90 (O&E) Imcroft 1-90 (O&E) Imcroft 1-90 (O&E) Imcroft 1-90 (O&E)	DW5350000102	10 Elmcroft;Windmill Lane;Smethwick;West Midlands;	Occupied	Permadoor	Glazed
Imcroft 1-90 (O&E) Imcroft 1-90 (O&E) Imcroft 1-90 (O&E)	DW5350000103	11 Elmcroft;Windmill Lane;Smethwick;West Midlands;	Occupied	Permadoor	Glazed
Imcroft 1-90 (O&E) Imcroft 1-90 (O&E) Imcroft 1-90 (O&E)	DW5350000104	12 Elmcroft;Windmill Lane;Smethwick;West Midlands;	Occupied	Permadoor	Glazed
lmcroft 1-90 (O&E) Imcroft 1-90 (O&E)		13 Elmcroft;Windmill Lane;Smethwick;West Midlands;	Occupied	Permadoor	Glazed
Imcroft 1-90 (O&E)		14 Elmcroft;Windmill Lane;Smethwick;West Midlands;	Occupied	Permadoor	Glazed
		15 Elmcroft;Windmill Lane;Smethwick;West Midlands;		Permadoor	
			Occupied		Glazed
Imcroft 1-90 (O&E)		16 Elmcroft;Windmill Lane;Smethwick;West Midlands;	Occupied	Permadoor	Glazed
Imcroft 1-90 (O&E)		17 Elmcroft;Windmill Lane;Smethwick;West Midlands;	Occupied	Permadoor	Glazed
mcroft 1-90 (O&E)	DW5350000110	18 Elmcroft;Windmill Lane;Smethwick;West Midlands;	Occupied	Permadoor	Glazed
mcroft 1-90 (O&E)	DW5350000111	19 Elmcroft;Windmill Lane;Smethwick;West Midlands;	Occupied	Permadoor	Glazed
mcroft 1-90 (O&E)	DW5350000112	20 Elmcroft;Windmill Lane;Smethwick;West Midlands;	Occupied	Permadoor	Glazed
mcroft 1-90 (O&E)		21 Elmcroft;Windmill Lane;Smethwick;West Midlands;	Occupied	Permadoor	Glazed
mcroft 1-90 (O&E)		22 Elmcroft;Windmill Lane;Smethwick;West Midlands;			Glazed
			Occupied	Permadoor	
mcroft 1-90 (O&E)		23 Elmcroft;Windmill Lane;Smethwick;West Midlands;	Occupied	Permadoor	Glazed
mcroft 1-90 (O&E)		24 Elmcroft;Windmill Lane;Smethwick;West Midlands;	Occupied	Permadoor	Glazed
mcroft 1-90 (O&E)		25 Elmcroft;Windmill Lane;Smethwick;West Midlands;	Occupied	Permadoor	Glazed
mcroft 1-90 (O&E)	DW5350000118	26 Elmcroft;Windmill Lane;Smethwick;West Midlands;	Occupied	Permadoor	Glazed
mcroft 1-90 (O&E)	DW5350000119	27 Elmcroft;Windmill Lane;Smethwick;West Midlands;	Occupied	Permadoor	Glazed
mcroft 1-90 (O&E)		28 Elmcroft;Windmill Lane;Smethwick;West Midlands;	Occupied	Permadoor	Glazed
mcroft 1-90 (O&E)		29 Elmcroft;Windmill Lane;Smethwick;West Midlands;	Occupied	Permadoor	Glazed
mcroft 1-90 (O&E)		30 Elmcroft;Windmill Lane;Smethwick;West Midlands;		Permadoor	
			Occupied		Glazed
mcroft 1-90 (O&E)		31 Elmcroft;Windmill Lane;Smethwick;West Midlands;	Occupied	Permadoor	Glazed
mcroft 1-90 (O&F)		32 Elmcroft Windmill Lane Smethwick West Midlands	Occupied	Permadoor	Glazed
mcroft 1-90 (O&E)		33 Elmcroft;Windmill Lane;Smethwick;West Midlands;	Occupied	Permadoor	Glazed
mcroft 1-90 (O&E)		34 Elmcroft;Windmill Lane;Smethwick;West Midlands;	Occupied	Permadoor	Glazed
mcroft 1-90 (O&E)	DW5350000127 3	35 Elmcroft;Windmill Lane;Smethwick;West Midlands;	Occupied	Permadoor	Glazed
mcroft 1-90 (O&E)	DW5350000128 3	36 Elmcroft;Windmill Lane;Smethwick;West Midlands;	Occupied	Permadoor	Glazed
ncroft 1-90 (O&E)	DW5350000129 3	37 Elmcroft;Windmill Lane;Smethwick;West Midlands;	Occupied	Permadoor	Glazed
ncroft 1-90 (O&E)	DW5350000130 3	38 Elmcroft;Windmill Lane;Smethwick;West Midlands;	Occupied	Permadoor	Glazed
mcroft 1-90 (O&E)	DW5350000131 3	39 Elmcroft;Windmill Lane;Smethwick;West Midlands;	Occupied	Permadoor	Glazed
mcroft 1-90 (O&E)		40 Elmcroft;Windmill Lane;Smethwick;West Midlands;	Occupied	Permadoor	Glazed
mcroft 1-90 (O&E)		11 Elmcroft;Windmill Lane;Smethwick;West Midlands;	Occupied	Permadoor	Glazed
mcroft 1-90 (O&E)		12 Elmcroft;Windmill Lane;Smethwick;West Midlands;	Occupied	Permadoor	Glazed
mcroft 1-90 (O&E)		13 Elmcroft; Windmill Lane; Smethwick; West Midlands;		Permadoor	Glazed
			Occupied		
mcroft 1-90 (O&E)		14 Elmcroft;Windmill Lane;Smethwick;West Midlands;	Occupied	Permadoor	Glazed
mcroft 1-90 (O&E)		15 Elmcroft;Windmill Lane;Smethwick;West Midlands;	Occupied	Permadoor	Glazed
mcroft 1-90 (O&E)	DW5350000138 4	46 Elmcroft;Windmill Lane;Smethwick;West Midlands;	Occupied	Timber Door	Not glazed
mcroft 1-90 (O&E)	DW5350000139 4	17 Elmcroft;Windmill Lane;Smethwick;West Midlands;	Occupied	Permadoor	Glazed
mcroft 1-90 (O&E)	DW5350000140 4	48 Elmcroft;Windmill Lane;Smethwick;West Midlands;	Occupied	Permadoor	Glazed
mcroft 1-90 (O&E)	DW5350000141 4	19 Elmcroft;Windmill Lane;Smethwick;West Midlands;	Occupied	Permadoor	Glazed
mcroft 1-90 (O&E)	DW5350000142 5	50 Elmcroft;Windmill Lane;Smethwick;West Midlands;	Occupied	Permadoor	Glazed
mcroft 1-90 (O&E)		1 Elmcroft;Windmill Lane;Smethwick;West Midlands;	Occupied	Permadoor	Glazed
mcroft 1-90 (O&E)		52 Elmcroft;Windmill Lane;Smethwick;West Midlands;	Occupied	Permadoor	Glazed
ncroft 1-90 (O&E)		53 Elmcroft;Windmill Lane;Smethwick;West Midlands;	Occupied	Permadoor	Glazed
ncroft 1-90 (O&E)		54 Elmcroft;Windmill Lane;Smethwick;West Midlands;	Occupied	Permadoor	Glazed
mcroft 1-90 (O&E)		55 Elmcroft;Windmill Lane;Smethwick;West Midlands;	Occupied	Permadoor	Glazed
mcroft 1-90 (O&E)		56 Elmcroft;Windmill Lane;Smethwick;West Midlands;	Occupied	Permadoor	Glazed
mcroft 1-90 (O&E)		57 Elmcroft;Windmill Lane;Smethwick;West Midlands;	Occupied	Permadoor	Glazed
mcroft 1-90 (O&E)		58 Elmcroft;Windmill Lane;Smethwick;West Midlands;	Occupied	Permadoor	Glazed
mcroft 1-90 (O&E)	DW5350000151 5	59 Elmcroft;Windmill Lane;Smethwick;West Midlands;	Occupied	Permadoor	Glazed
mcroft 1-90 (O&E)		50 Elmcroft;Windmill Lane;Smethwick;West Midlands;	Occupied	Permadoor	Glazed
mcroft 1-90 (O&F)		51 Elmcroft:Windmill Lane:Smethwick:West Midlands:	Occupied	Permadoor	Glazed
Elmcroft 1-90 (O&E)	DW5350000154	62 Elmcroft;Windmill Lane;Smethwick;West Midlands;	Occupied	Permadoor	Glazed
Elmcroft 1-90 (O&E)	DW5350000155	63 Elmcroft;Windmill Lane;Smethwick;West Midlands;	Occupied	Permadoor	Glazed
Elmcroft 1-90 (O&E)	DW5350000156	64 Elmcroft;Windmill Lane;Smethwick;West Midlands;	Occupied	Permadoor	Glazed
Elmcroft 1-90 (O&E)		65 Elmcroft;Windmill Lane;Smethwick;West Midlands;	Occupied	Permadoor	Glazed
Elmcroft 1-90 (O&E)	DW5350000158	66 Elmcroft;Windmill Lane;Smethwick;West Midlands;	Occupied	Permadoor	Glazed
Elmcroft 1-90 (O&E)	DW5350000158	67 Elmcroft;Windmill Lane;Smethwick;West Midlands;	Occupied	Permadoor	Glazed
Elmcroft 1-90 (O&E)	DW5350000159	68 Elmcroft;Windmill Lane;Smethwick;West Midlands;	Occupied	Permadoor	Glazed
Elmcroft 1-90 (O&E)	DW5350000160	69 Elmcroft;Windmill Lane;Smethwick;West Midlands;		Permadoor	Glazed
	DW5350000161 DW5350000162		Occupied		
Elmcroft 1-90 (O&E)		70 Elmcroft;Windmill Lane;Smethwick;West Midlands;	Occupied	Permadoor	Glazed
Imcroft 1-90 (O&E)	DW5350000163	71 Elmcroft;Windmill Lane;Smethwick;West Midlands;	Occupied	Permadoor	Glazed
Imcroft 1-90 (O&E)	DW5350000164	72 Elmcroft;Windmill Lane;Smethwick;West Midlands;	Occupied	Permadoor	Glazed
Imcroft 1-90 (O&E)		73 Elmcroft;Windmill Lane;Smethwick;West Midlands;	Occupied	Permadoor	Glazed
Imcroft 1-90 (O&E)		74 Elmcroft;Windmill Lane;Smethwick;West Midlands;	Occupied	Permadoor	Glazed
Imcroft 1-90 (O&E)	DW5350000167	75 Elmcroft;Windmill Lane;Smethwick;West Midlands;	Occupied	Permadoor	Glazed
Imcroft 1-90 (O&E)	DW5350000168	76 Elmcroft;Windmill Lane;Smethwick;West Midlands;	Occupied	Permadoor	Glazed
Imcroft 1-90 (O&E)	DW5350000169	77 Elmcroft;Windmill Lane;Smethwick;West Midlands;	Occupied	Permadoor	Glazed
Imcroft 1-90 (O&E)	DW5350000170	78 Elmcroft;Windmill Lane;Smethwick;West Midlands;	Occupied	Timber Door	Not glazed
Imcroft 1-90 (O&E)	DW5350000170	79 Elmcroft;Windmill Lane;Smethwick;West Midlands;	Occupied	Permadoor	Glazed
Imcroft 1-90 (O&E)	DW5350000172	80 Elmcroft;Windmill Lane;Smethwick;West Midlands;	Occupied	Permadoor	Glazed
Imcroft 1-90 (O&E)	DW5350000173	81 Elmcroft;Windmill Lane;Smethwick;West Midlands;	Occupied	Nationwide	Glazed
Imcroft 1-90 (O&E)	DW5350000174	82 Elmcroft;Windmill Lane;Smethwick;West Midlands;	Occupied	Permadoor	Glazed
Imcroft 1-90 (O&E)	DW5350000175	83 Elmcroft;Windmill Lane;Smethwick;West Midlands;	Occupied	Timber Door	Not glazed
Elmcroft 1-90 (O&E)	DW5350000176	84 Elmcroft;Windmill Lane;Smethwick;West Midlands;	Occupied	Permadoor	Glazed
Elmcroft 1-90 (O&E)	DW5350000177	85 Elmcroft;Windmill Lane;Smethwick;West Midlands;	Occupied	IG Doors	Glazed
Elmcroft 1-90 (O&E)	DW5350000178	86 Elmcroft;Windmill Lane;Smethwick;West Midlands;	Occupied	Permadoor	Glazed
Elmcroft 1-90 (O&E)	DW5350000178	87 Elmcroft;Windmill Lane;Smethwick;West Midlands;	Occupied	Permadoor	Glazed
Elmcroft 1-90 (O&E)	DW5350000180	88 Elmcroft;Windmill Lane;Smethwick;West Midlands;	Occupied	Timber Door	Not glazed
Elmcroft 1-90 (O&E)	DW5350000181 DW5350000182	89 Elmcroft;Windmill Lane;Smethwick;West Midlands; 90 Elmcroft;Windmill Lane;Smethwick;West Midlands;	Occupied Occupied	Permadoor Nationwide	Glazed Not glazed

10) The corridors / staircases are protected by use of self-closing nominal 44mm fire doors with combined intumescent strips / cold smoke seals and vision panels consisting of Georgian wired glazing.



11) Glazing between the flatted accommodation and the staircase is in close proximity. Compensatory measures should be considered for a future works programme such as a sprinkler system to the flats.



12) Fire foam was evident in most service risers on most floor levels. This should be removed and replaced with suitable fire stopping material during programmed works.





Fire Fighting Equipment

1) The dry riser inlet cabinet is located in the entrance lobby. The cabinet is secured with a budget lock.



2) There is a dry riser that serves the building. The outlets are exposed and located on the communal lobby of each floor. Each exposed valve is secured with a cable tie. The caretakers check the cable tie is intact as part of their weekday inspections.



- 3) The dry riser is checked regularly as part of the Caretakers duties.
- 4) Maintenance contracts in place to service the valves twice per year (April and October) with a hydraulic test undertaken annually (October) to comply with the requirements of BS9990.
- 5) Portable fire extinguisher (CO2) is provided to the lift motor room, server room, located in roof, and community room at ground floor. Maintenance contracts in place for maintenance of the extinguisher. The frequency for the maintenance checks are once (October) of each calendar year.



6) Bin room is protected by Deluge/sprinkler system and serviced 6monthly.





1) All fire doors display "Fire Door Keep Shut" where appropriate.



2) Fire Action Notices are displayed throughout the building.



3) Yellow LPG warning signs are displayed within the lift cars.



4) Signage depicting the floor location of each flat is fitted to the ground floor lobby wall.



5) Wayfinding Signage depicting floor level and flat numbers are fitted to the corridor walls adjacent the lift.



6) Wayfinding Signage depicting floor level are fitted to wall of each floor on the communal staircase.



7) The fire escape routes do use directional fire signage.



Please note that the Wayfinding signage will be replaced with Photoluminescent signage that meets the requirement of ADB and Fire Safety (England) Regulations 2022. The provision for the signage has been procured and we are awaiting delivery of the signage)



Employee & Resident Training/Provision of Information

- All Caretaking / Cleaning Employees have undertaken fire safety training. This includes use of bespoke 'Fire Safety in High / Low Rise Flatted Accommodation' Video.
- 2) All employees are encouraged to complete 'In the line of fire' training on an annual basis.
- Caretaking Teams are not currently trained in the effective use of fire extinguishers. The only extinguishers located are within the lift motor room. Caretaking Teams are not expected to tackle fires in this area.
- Housing Directorate employees assigned to undertake Fire Safety Inspections have received IFE approved training via West Midlands Fire Service.
- 5) Staff undertaking fire risk assessments are qualified to or working towards Level 4 Diploma in Fire Safety.
- 6) Fire safety information has been provided as part of tenancy pack.

7) Building safety and evacuation notices are displayed in common areas and lift cars.



8) Information regarding use of fire doors is provided to residents

	PORTANT NOTICE
FIRE	DOORS
	y devices, designed to restrict the or a substantial period of time.
You must ensure: • File doors are kept shut when not if • Residents and visitors do not temp • Any faults or demage is reported in the Contact Centre using the detail	er with doors or self-closing devices. mediately to
You must WOT: • Alter or change your flattment door doors without prior consent from S Council.	
We will: • Ensure cambiers check commun • Carry out an audit of communel for • Check your fait entrance fire door	e doors every 12 weeks.
ANY UNAUTHORISED MODIFIC	ATIONS MAY PUT LIVES AT RISK
This information is provided in line with the Rive Safety (Fingland) Regulations 2022 to ensure the safety of residents and building uses is not negatively impacted by the modification / misuse of the doos.	PLEASE REPORT ANY DEPECTS OF CONCERNS WITH PRIVIDENT DOWN TO. Name: Contact Centre Phone: Crist 594 0000 Email: Instrume_senting(senterligers Cmiline: My Sentheel Account
Sandwell	Use CR Code to access Fire Salaty Advice

9) Information regarding the Stay Put unless fire evacuation strategy is provided to residents

Fire safety advice	Sandwel					
We are committed to educating necklenia about fire second to the provide to the second to the second of the fire in your cent home or another part of the building.						
What to do if a fire breaks out in your flat	What to do if you see or hear a fire in another flat or part of the building					
O Leave the cost where the food	t will normally be safest for you to remain in your fast and stay port unless the face or sanks from the fine is affecting you					
Alet anyone else in the property that there is a fire and leave the fac, closing all doors behind you.	Fyour safety is compromised, then you should issue the building following the guidance as if the fire was in your fist.					
Do not stay to put out the file.	You are instructed to been by a member of the entrepancy service, you should do ao immediately.					
Do not use the lift.	3 in either case, use the distribute to exit the building					
Cal 989 and wat for the fire service to a trian	Do not use the IR.					
Do not re-enter the lacitiding.	"Bay Publishest" is an execution clining used in purpose built blocks of fasts. If all in place to keep people arise when they are hold in an area directly affected by fire.					
If you notice any fire doors within the building that are damaged or wedged open, or have any other concerns, please call us on 0121 569 6000.						

10) Information regarding building safety is contained within a Building Safety Notice. This is affixed to the wall on the ground floor lift lobby of high-rise blocks.

	DING SAFETY ORMATION		FIRE SAFETY INFORMATION			
TO KEEP YOU SAFE WE DO THIS (green background)		TO KEEP YOURSELF AND OTHERS SAFE, DO THIS (Diae background)	SAVE LIVES, DON'T DO THIS (red background)			
4	Mains electrical system is tested every 5 years	FIRE ALARMS DO NOT CONNECT TO THE FIRE SERVICE, IN AN EMERGENCY DIAL 999 OR 112 AND ASK FOR POLICE, AMBULANCE OR FIRE SERVICE		Fire Risk Assessments (FRAs) are undertaken in line with the Regulatory Reform (Fire Safety) Order 2005		
•	There is no Gas supply in this block		Y	Stairs and corridors are escape routes and <u>must</u> be kept clear		
r.	Water supplies checked in line with water hygiene regulations		-ऴ-	Emergency lighting comes on in the event of power failure and is checked monthly		
囲	There is 4 yearly check of the structural condition		6	Walls, floors and ceilings around flats provide a minimum of 60 minutes fire resistance		
а	An asbestos survey has been completed and available on request	a 1 to to a second seco	1	Flat doors are fire rated to protect the escape route. <u>DO NOT</u> <u>REMOVE THE DOOR CLOSERS</u>		
	This building has protection against lightning strikes. The system is checked annually			Smoke and heat detector/alarms are in resident's flats only		
1	There is a 'dry riser' to assist fire-fighters in getting water to a floor level. This is checked 6 monthly.	THIS BUILDING IS DESIGNED TO SUPPORT A <u>STAY</u> <u>PUT</u> POLICY. IN THE EVENT OF A FIRE ELSEWHERE, STAY IN YOUR FLAT <u>UNLESS</u> AFFECTED BY FIRE OR SMOKE.	ŝ	Smoke detectors in stairs are to open automatic vents and not to raise the alarm.		
	The external façade is brick, mineral wool insulated render, & high-density laminate panels. All materials are class A1 limited combustibility. Class A & A1 are the accepted standards following Grenfell.	Fire safety advice	đ	Bin rooms have sprinkler protection activated by smoke alarms		



Sources of Ignition

1) Smoking is prohibited within any communal parts of the building in line with Smoke Free England legislation. However signs of smoking were evident within the staircase.



- 2) Hot working is not normally carried out. If essential maintenance requires the use of hot work processes, then corporate policies and procedures are to be followed.
- 3) Portable electrical equipment used as part of the Caretaking / Cleaning regime is subject to annual PAT Testing. This information is held by the Estate Services Manager Bryan Low.
- 4) The fixed electrical installation shall be tested every 5 years. It was noted that the last inspection was 20/07/23.



5) The electrical installation i.e. risers are contained within dedicated service cupboards that are secure and protected by means of a nominal 44mm timber fire door with intumescent strip & cold smoke seal.

6) There is lightening protection installed to the block. Maintenance contracts are in place for lightning conductor testing in accordance with BS 6651.



7) Portable heaters are not allowed in any common parts of the premises.



1) There is a regular Cleaning Service to the premises.



2) Refuse containers are located in the bin store which is underneath the ground floor. The Bin store is accessed at the rear of the building. Access is via a motorised roller shutter; key is stored in the firefighter's white box. All refuse containers are emptied regularly.



- 3) Regular checks by Caretakers minimise risk of waste accumulation.
- 4) 'Out of Hours' service in place to remove bulk items.



Control and Supervision of Contractors and Visitors

- Responsive Repairs service delivered by Sandwell MBC necessitates the production of an order via the computerised repairs system. Details of any known risks are documented on the repair order.
- 2) Hot works are not permitted unless authorisation is given via the approved officer. The hot works procedure is to be followed.
- 3) Utility companies are not allowed to access any service cupboard or secure area. They must request and collect maintenance keys from the Investments office @ Roway Lane. This allows scrutiny of what is the scope of any works such as installation of tenant's broadband / phone line etc.
- 4) Where contractors are appointed to undertake major refurbishment works, Sandwell MBC Urban Design team will put control measures in place. Such Measures include:
 - a) Pre-Contract Meetings where contractor is made aware of all working arrangements and safe systems of work to be adopted. Issues covered in this meeting will include:

- Health and Safety.
- Site security.
- Safety of working and impact on children/school business.
- Fire risk, if any.
 - Site Emergency Plan.
- b) Monthly Site Meetings in order to monitor, review and share any new information including any new risks.
- c) Site monitored daily whilst work is in progress by Clerk of Works / Health and Safety Officers.
- d) Final Contractor review on completion of works undertaken.



- Regular checks are undertaken by Caretakers / Cleaning Team(s) 365 days per year which helps reduce the risk of arson.
- 2) Restricted access to the premises by means of a door entry system.



- 3) CCTV has been installed within the block.
- 4) There is no current evidence of arson.
- 5) The perimeter of the premises is well illuminated.
- 6) Previous minor kitchen fire involving electric cooker outlet, fire service attended on 28/04/19.



Storage Arrangements

1) Residents instructed not to bring L.P.G cylinders into block. (Notice displayed in lifts see point)



- 2) The tenancy conditions, Section 7 Condition 5.6 stipulates "If you live in a flat or maisonette, you, people living with you and any visitors to your property must not keep or use paraffin oil, petrol, bottled gas appliances or any other explosive, FLAMMABLE or dangerous material in the property. This restriction also applies to any storage facility situated in or attached to the block, which has been provided for your use."
- 3) No Flammable liquids stored on site by Caretakers / cleaners.
- 4) All store cupboards are kept locked.
- 5) There are no flammable liquids or gas cylinders stored on site.

Additional Control Measures; Fire Risk Assessment - Level 2 Action Plan

Significant Findings

Action Plan

Section

19

It is considered that the following recommendations should be implemented to reduce fire risk to, or maintain it at, the following level:

Trivial \boxtimes Tolerable \square

Definition of priorities (where applicable):

P1 Arrange and complete as urgent – Within 10 days

P2 Arrange and complete within 1-3 Months of assessment date

P3 Arrange and complete within 3-6 Months of assessment date

P4 Arrange and complete exceeding 6 months under programmed work



Fire Risk Assessment Level 2 Action Plan



Name of Premises or Location:

 .
mcroft

Date of Action Plan:

11/10/2023

Review Date:

<Insert date>

Question/ Ref No	Required Action	Supporting photograph	Priority	Timescale and Person Responsible	Date Completed
07/21-A	Flat 5-Adjust self-closer to the entrance door(community room) to ensure it positively closes against latch.		P2	Fire Rapid Team 1-3 months JM:12146463	31/10/2023

Fire Risk Assessment

07/21-B	Flat 40- new intumescent letter plate required	No image	P2	Fire Rapid Team 1-3 months. JM:12140171	31/10/2023
07/21-C	Flat 63. Partial combined intumescent strip and cold smoke seal required to entrance door frame.	No image	P2	Fire Rapid Team 1-3 months JM:12140180	31/10/2023
07/21-D	Flat 71. Self-closer to entrance door to be adjusted to ensure it positively closes against latch.	No Image	P2	Fire Rapid Team 1-3 months JM:12140251	31/10/2023
07/21-E	Flat 82. Self-closer to be adjusted to entrance door to ensure it positively closes against latch. Non-fire resisting letterbox to be replaced with fire resisting letterbox.	No image	P2	Fire Rapid Team 1-3 Months JM:12140358	31/10/2023

Fire Risk Assessment

07/22	Flat 61. Push chair being stored within communal corridor should be stored within the flat.		P2	Housing Manager 1-3 Months	
07/23	Staircase. Floors 13 and 10. Stirling board to be removed and assess damage.		P2	Fire Rapid Team 1-3 Months JM:12140371	Pass back broken hinges on window. 31/10/2023
14/1	Evidence of smoking witnessed on several floors of staircase. Tenants to be reminded of their tenancy agreement	No Image	P2	Housing Manager 1-3 Months	02/11/2023

When undertaking future improvement program(s), it is advised that the observations listed below should be given consideration (noting that the safety of the residents is not jeopardised by these, and all steps to reduce any known risks have been taken).

Observations	
Section 7/20 -Timber doors to Flats: 88, 83, 78, 57, 48, 47, 46, 29, 9 and 3. To be replaced with certified self- closing FD 30s door sets as part of future door programme.	648
Section 07/24. Fire separation between the lift doors and flat entrance doors should be considered for future works programme.	
Section 10/11. As part of a future works programme a sprinkler installation to the flats should be considered due to proximity of glazing.	

Fire Risk Assessment

Section 10/12. Foam has been heavily used in all risers. This should be replaced during any future fire stopping programme.



Signed

A. SAITU	Fire Risk Assessor	Date: 11/10/2023
Aleun I	Quality Assurance Check	Date: 12/10/2023

Appendix 1

Significant Hazards on Site and Information to be Provided for the Fire Service

Name of property: Elmcroft

Updated: 25/09/2022

Premise Manager: Tony Thompson

Tel. No.: 0121 569 2975

Hazard	Information/Comments
PEEPS	Refer to Secure Premise Information Box Non yet undertaken.
Asbestos	An asbestos survey has been undertaken of the communal areas. Survey held by Sandwell Housing (Derek Still <u>Tel:-</u> 0121 569 5077). <i>Include survey</i>

Sample Locations			Property Address 1-90 ELMCROFT, WINDMILL LANE, SMETHWICK B66 3JW											
LOCATION		MATERIAL			QTY	SURFACE TREATMEN		SAMPLE REF	RESULT	ESULT HSE A			ACTION TAKEN ON CONTRACT	
IF DURING THE COURSE OF WORK SUSPECTED ACM'S ARE IDENTIFIED THAT ARE NOT CONTAINED WITHIN THIS REPORT STOP WORK & SEEK ADVICE														
LIFT MOTOR ROOM ROOF		BITUMEN			14 m²	SEALED		-	-			ST SAMPLE IF TO BE DISTURBED		
ALL FLOORS COMMUNAL CEILINGS (SEE NOTE ON PAGE 1)		TEXTURED COATING			- SEALED			DS4086	CHRYSOTILE	NO	-	-		
TRANSOM RANEL ABOVE FRONT DOOR TO CORNER FLATS		BOARD			0.5 m²	SEALED		PRESUMED	AMOSITE	¥ES	¥ES	REMOVED		
FRONT ENTRANCE ROOF		ASPHALT			-	-	REQ		REQUE	ST SAMPLE IF TO BE DISTURBED				
BALCONY SURFACE		ASPHALT			-	-		-	-	-	-	REQUEST SAMPLE IF TO BE DISTURBED		
ITEMS SHOWN BELO	W HAV	E BEEN A	SSESSEI	DON	I SITE B	Y THE ASBEST	OS S	SURVEYOR 8	ARE CONFIRM	ED NOT	TO BE	ACM's		
LOCATION DESCRIPTION	MAT	MATERIAL		CATI	ON DES	CRIPTION		MATERIAL	LOCATION DESCRIPTION		ON	MATERIAL		
DUCT PANELS OUTSIDE OF FRONT DOORS	su	PALUX	СН	HUTE		OOR TILES		RUBBER	PANEL AROUND GROUND FLOOR DRY RISER			PLYWOOD		
CHUTE ROOM STORE DOOR TRANSOM	PLY	WOOD	COMMUNAL FLOOR A		REA OUTSIDE		CARPET							
PANELS TO CHUTE ROOM DOOR FRAME	SU	SUPALUX				TO WALL BETWEEN		PLYWOOD						
ELECTRIC CUPBOARD TRANSOMS	SUPALUX		STOP T		TAP BOX COVERS			SUPALUX & PLYWOOD						
FLOOR TILES OUTSIDE LIFTS AREA	RUBBER		COMMUNAL ENTR		AL ENTRA	ANCE FLOOR		VINYL						

n o /o